

### How to Administer and Interpret the NEPSY-II - Part 1

Presenter: Daniel C. Miller, Ph.D., ABPP, ABSNP, NCSP, LSSP 2015 TASP Fall Conference

### **Presentation Outline**

### NEPSY-II Overview

- How to Administer the NEPSY-II tests
- How does the NEPSY-II fit within a school neuropsychological conceptual model?

2

• A case study illustration

### NEPSY-II Authors

- <u>Dr. Marit Korkman</u> Professor of Neuropsychology Department of Psychology, University of Helsinki, Helsinki, Finland & Abo Academy University, Turku, Finland
- <u>Dr. Ursula Kirk</u> Retired Chair of the Neuroscience and Education Program, Teachers College, Columbia University, New York, N.Y.
- <u>Dr. Sally Kemp</u> Retired from Private Multidisciplinary Practice, specializing in developmental disorders; Adjunct Associate Professor, University of Oklahoma College of Medicine, Tulsa, OK & Adjunct Professor, Health Psychology Department, University of Missouri -Columbia

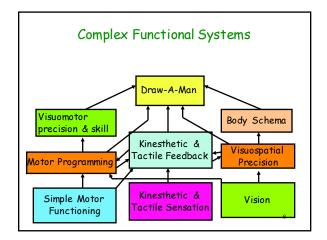
### NEPSY-II Development

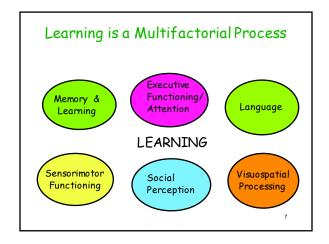
- When many different tests comprise a pediatric neuropsychological battery, the tests are normed on different children.
- Differences in scores for a child may be due to differences in the norm groups?
- All of the tests in NEPSY-II were conormed, allowing scores to be compared across domains in a test profile: shows child's strengths/weaknesses & performance relative to age-mate peers.

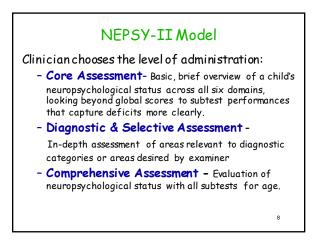
### Lurian Tradition (Luria 1973, 1980)

NEPSY and NEPSY-II are theoretically-based on Luria's principles: Complex cognitive functions can be impaired in ways that are comparable to that which occurs in the breakdown of a complicated system.

- If one sub-component is impaired then complex functions may be impaired.
- Identify deficits underlying impaired performance in one functional domain that affect performance in other functional domains
- Both impaired performance and qualitative behavioral observations are necessary to detect and distinguish between primary and secondary deficits.







### Psychometric Issues in Neuropsychological Assessments

- Neuropsychological tests are designed to <u>measure constructs that are not normally</u> <u>distributed in the general population as they are</u> in measures of general cognitive ability.
  - (e.g. Most motor tasks mastered by 9 years of age - Korkman, Kirk, & Kemp, 2001)
- The focus is on <u>differentiating cases in the lower</u> end of the distribution to determine the severity of impairment.
  - (The findings are of interest when child cannot complete motor task at 9 yr.).

9

11



### Score Summary:

- Single Scaled Scores for each subtest can be used Additional Diagnostic Scores are available.
- Combined Scores can be used to place: Two scores on the same metric as in time and error or weight one variable more than another
- Contrast Scores can be used to compare one score to another across ability levels

### NEPSY-II Test Batteries

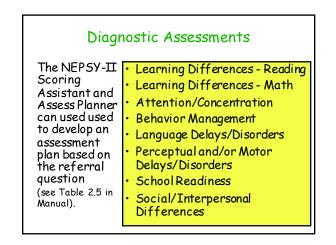
- · General Assessment Battery
- Diagnostic Assessment Batteries
- Selective Assessment Batteries
- Full NEPSY-II Administration

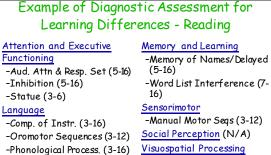
### General Assessments

- A General Assessment Battery of tests is generally recommended as a starting point in most school-based assessments.
- The General Assessment provides samples of behavior form each of the five functional domains.
- The selection of the subtests for inclusion on the General Assessment Battery was determined by psychometric and clinical considerations.

12

General Assessments	
Ages 3-4	Ages 5-16
<ul> <li>Comprehension of Instructions</li> <li>Design Copying</li> <li>Geometric Puzzles</li> <li>Narrative Memory</li> <li>Speeded Naming</li> <li>Statue</li> <li>Visuomotor Precision</li> </ul>	<ul> <li>Auditory Attention and Response Set</li> <li>Comprehension of Instructions</li> <li>Design Copying</li> <li>Geometric Puzzles</li> <li>Inhibition</li> <li>Memory for Faces (Delayed)</li> <li>Narrative Memory</li> <li>Speeded Naming</li> <li>Statue (ages 5-6)</li> <li>Visuomotor Precision (5-12)</li> <li>Word List Interference (7-16)</li> </ul>






-Speeded Naming (3-16)

-Design Copying (3-16) -Picture Puzzles (7-16)

15



### Selective Assessment Batteries

- If the referral question is specific to a neurocognitive deficit such as attentional processes, a selective assessment battery may be used.
- Subtest selection should be based on theory and research findings concerning characteristics of various disorders and the primary deficits that may underlie the impairment in question.

17

### Selective Assessment Batteries

- · A word of caution: children of ten do not fit neatly into diagnostic boxes.
- Example: a child with an attentional processing disorder - you would not want to limit the assessment just to the attention and executive functions domain - attention affects all aspects of learning.
- It is always a delicate balance in finding the right amount of testing to choose to answer the referral question(s).

### Full Assessment of the NEPSY-II

- Children with known or suspected brain damage or dysfunction:
- cerebral palsy, epilepsy, hydrocephalus, or TBI
- Neurodevelopmental risk factors:
   very low birth weight, birth asphyxia, or drug or alcohol exposure
- Medical treatments that affect the central nervous system:
  - Chemotherapy, or radiation.

# Presentation Outline NEPSY-II Overview How to Administer the NEPSY-II tests How does the NEPSY-II fit within a school neuropsychological conceptual model?

A case study illustration

### Subtest Order of Administration

- After the examiner has chosen which tests are to be administered (e.g., general battery, diagnostic assessment, etc), the order of the subtests must be determined.
- The NEPSY-II Test Record Form presents the tests in alphabetical order but the tests should not be automatically administered in that order.

21

19

### Subtest Order of Administration

The order of the subtest administration is dependent upon:

- Ability of the child to sustain interest in the tasks.
- The time lapse between immediate and delayed memory tasks is accounted for.
- The referral question do not start an assessment battery with a task that measures the child's known of suspected neurocognitive deficits. Try to start with a task that will be interesting and too challenging for the child in order to build some rapport.

22

24

20

### Subtest Order of Administration

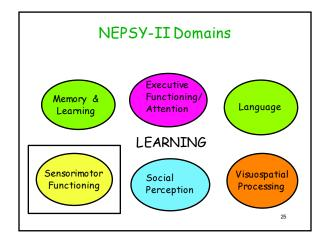
### Suggestion:

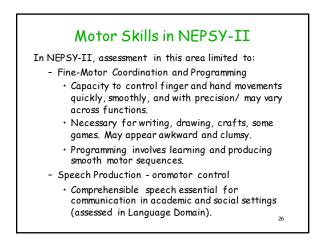
- Sequentially number at the top of the page in the the NEPSY-II Test Record Form the subtests that you have chosen to administer.
- Make allowances for the factors identified on the previous slide, specifically the 20-30 minutes required between the immediate and delayed memory tasks.

23

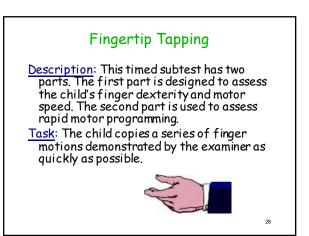
# What will you need to administer the NEPSY-II?

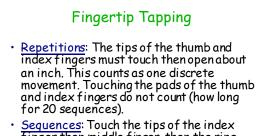
- The NEPSY-II Test Kit
- A CD player
- · A couple of sharpened pencils
- A clipboard



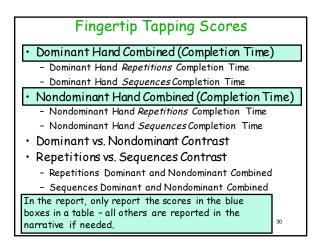


NEPSY-II Subtests: Sensorimotor Functions		
Subtest	Age	
➡ • Fingertip Tapping	5-16	
· Imitating Hand Positions	3-12	
• Manual Motor Sequences	3-12	
<ul> <li>Visuomotor Precision</li> </ul>	3-12	
		27





Finger then middle finger, then the ring finger, then the little finger to the tip of the thumb to count as one discrete movement (how long for 5 sequences?).



### **Behavioral Observations**

- Visual Guidance: the child looks at fingers for the majority of the time for an item.
- Incorrect Position: the fingers and hand assessed are positioned incorrectly (e.g., finger overlaps thumb rather than touching tip of it; or pincer movement instead of finger and thumb forming an "o" during tapping).
- Posturing: the finger of hand not being assessed is extended stiffly at any point during the item.
- Mirroring: the finger or hand not being assessed moves involuntarily at any point during an item, The finger movements resemble finger tapping or sequential finger movement.

### Behavioral Observations

- Overflow: the the lips, tongue, jaw, or mouth move involuntarily at any point during an item.
- Rate change in motor movements is seen in dyspraxic individuals who have problems with motor programming.
- Posturing, mirroring, and overflow are often seen in individuals with ADHD, SLD, and other developmental disorders.



32

34

Base Rate Example:
8 year old child referred for ADHD

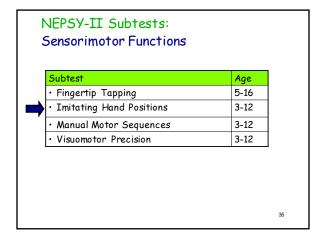
	Score/	Age Related	ADHD
Behavior	Present	Base Rate	Base Rate
Rate Change	5	3-10% Below Expect	3-10% Below Expect
Visual Guidance	Yes	69% of children this age	65% of ADHD children
Incorrect Position	Yes	Only 32% of children this age	47% of ADHD children
Posturing	Yes	Only 37% of children this age	36% of the ADHD children
Mirroring	Yes	Only 27% of children this age	27% of the ADHD children
Overflow	Yes	Only 19% of children this age	31% of the ADHD children

### Clinical Use of Fingertip Tapping

Subtest recommended for children referred for:

- poor handwriting
- clumsiness or do poorly in sports
- suspected Autistic disorder
- suspected Asperger's disorder
- suspected emotional disturbance

This test is useful when there is a history of occupational therapy services or motor delays.





### Imitating Hand Positions Scores

- <u>Imitating Hand Positions Total Scaled Score</u> indicates possible difficulty with the fine-motor coordination and the sensorimotor differentiation required to reproduce the positions. This is often based on inefficient processing of tactile or kinesthetic feedback.
- Dominant Hand Cumulative Percentage and Nondominant Hand Cumulative Percentage – poorer performance on one hand than on the other in combination with similar findings on fingertip tapping could indicate lateralized sensorimotor impairments.

37

41

# <section-header><section-header><section-header><list-item><list-item><list-item><list-item><list-item>

Instrument / Subtest	Well Below Expected Level	Below Expected Level	Slightly Below Expected Level	At Expected Level	Slightly Above Expected Level	Above Expected Level	Well Above Expected Level
	Coordinat	ed Finger/	/Hand M	ovements			
NEPSY-II: Imitating Hand Positions: Imitating hand positions shown by examiner.				(9)			
<ul> <li>With Dominant Hand</li> </ul>				26- 75 %			
<ul> <li>With Nondominant Hand</li> </ul>		4-6%					
The child used target hand as Only 34% of ch used this the o rates a re found	a comp ildren l ther ha	en <i>s</i> ato his ago ind to	ory aid e in th perfo	to po e no rn rm thi	sition native stask.	hands. sample	2

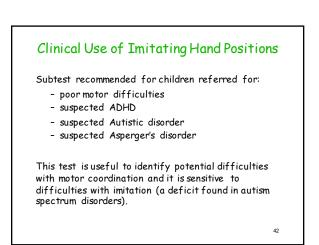
### Behaviors to Observe

- Are there significant performance differences in the two hands?
- Does the child for the hand position quickly without checking back to the model?
- Does the child study the model carefully, but form the position inaccurately. If he/she use the wrong fingers, or reverses the fingers used (index and middle instead of ring and little fingers), there may be a visuospatial deficit. Or is the child very awkward and cannot seem to make the correct fingers move into place, suggesting dyspraxia?

40

### Behaviors to Observe

- When a child forms an incorrect hand position, does he/she appear to perceive that the position is wrong? The child may or may not be able to fix it, but indicates that it is wrong (good at self-monitoring).
- Can the child sequence the fingers into the position fluidly or in motor control poor?



NEPSY-II Subtests:	
Sensorimotor Functions	
Subtest	Age
<ul> <li>Fingertip Tapping</li> </ul>	5-16
<ul> <li>Imitating Hand Positions</li> </ul>	

Manual Motor Sequences Visuomotor Precision 3-12

3-12

43

Manual Motor S	Sequences
Description: designed to assess the ability to imitate a series of rhythmic movements sequences using one or both hands. Task: The child repeats a series of hand movements as demonstrated by the examiner until the required number of movements is completed.	-5
	44

### Manual Motor Sequences

- Example: Right fist left fist (movement) one movement per second.
- The child is asked to repeat the action and keep going until the examiner says stop.
- The examiner should silently count the completed sequences.
- On the Record Form, circle the sequence number if no error occurred or put an X on the sequence if an error occurred.
- Errors an incorrect order of movements or an interruption longer than the time of one sequence.

45

### Manual Motor Sequences Scores

• <u>Manual Motor Sequences Total Percentile</u> <u>Rank</u> - poor score indicates that the child has a deficit in learning motor sequences. Such problems occur in children of ten described as clumsy and frequently cooccur with attentional problems. These children may do poorly in sports and dancing. Use confirming reports from teachers and parents to validate deficits in this area.

### Manual Motor Sequences Behavioral Observations

- Overflow: associated movement of another part of the body (e.g., mouth) in conjunction with the production of the movement sequences.
- <u>Perseveration</u>: movements continue for three or more sequences after being told to stop.
- Loss of Asymmetrical Movement: asymmetrical hand positions become identical (for items 5, 6, 10, 11, & 12 only), or identical hand movements are performed simultaneously when alternation is required.

### Manual Motor Sequences Behavioral Observations

- <u>Body Movement</u>: extraneous whole body movements in conjunction with the production of movement sequences (e.g., rhythmic rocking, rising from the seat).
- Forceful tapping: the tapping becomes louder during the production of the movement sequences.
- Use Table D.1 (Base Rate for Rate Change in the Normative Sample by age); use Table D.2 (percentage of normative sample displaying any of the other behavioral observations); and use Table D.5 (percentage of a specific clinical sample displaying any of the other behavioral observations).

### Behavior to Watch For

### Note the following behaviors if they occur:

- General rhythm and smoothness of sequences.
- Lack of fluid movements in the hands, jerky movements with hesitations.
- Inattentiveness when the movements are being demonstrated, causing poor performance later.

49

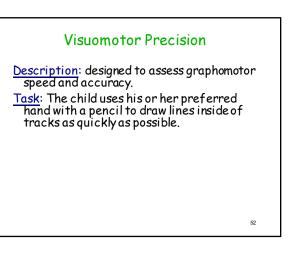
### Clinical Use of Manual Motor Sequences

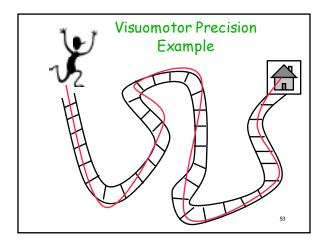
Subtest recommended for children referred for:

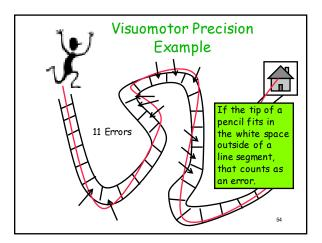
- poor motor difficulties
- suspected ADHD
- suspected Fetal Alcohol Syndrome
- suspected Autistic disorder
- suspected Asperger's disorder

Children with visuocontructional difficulties (e.g., Design Copying and Block Construction), should be given this test to see if the source of difficulty may be a motor impairment.

NEPSY-II Subtests: Sensorimotor Functions		
Subtest	Age	
<ul> <li>Fingertip Tapping</li> </ul>	5-16	
<ul> <li>Imitating Hand Positions</li> </ul>	3-12	
Manual Motor Sequences	3-12	
<ul> <li>Visuomotor Precision</li> </ul>	3-12	
		51







### **Visuomotor Precision Scores**

- Visuomotor Precision Combined Scaled Score reflects time, precision, and how successfully the child combines speed and precision. A poor score on this measure together with better performance on purely perceptual subtest such as Geometric Puzzles, Arrows, or Picture Puzzles, would support a hypothesis of manual fine-motor problems. This would be also supported by poor scores on the manual motor subtests: Imitating Hand Positions, Manual Motor Sequences, and Fingertip Tapping.
- Visuomotor Precision Total Completion Time Scaled Score - this score reflects the speed with which the child carries out the manual motor task. Slow performance may be related to a general rate problem.
- Visuomotor Precision Total Errors Percentile Rank this score reflects the child's accuracy. Problems with precision are likely reflected in the Design Copying subtest and other manual motor subtests.

### **Visuomotor Precision Scores**

- <u>Visuomotor Precision Pencil Lift Total</u> a high pencil lift score would reflect a failure to follow directions (poor receptive language skills) or failure to maintain a cognitive set (an executive dysfunction).
- <u>Behavioral Observation (pencil grip)</u> report the percentage of the standardization (D.2) or clinical asympts (D.5)
- clinical sample (D.5).
- Pencil Grip rates as Mature, Intermediate, Immature, or Variable

### Reporting Visuomotor Precision Behavioral Observations

	Score/	Age Related	ADHD
Behavior	Present	Base Rate	Base Rate
Pencil Lift Total	5	3-10% Below Expect	3-10% Below Expect
Quality of Pencil Grip	Mature	69% of children this age	65% of ADHD children
	L	-	

# <text><list-item><list-item><list-item>

# Behavior to Watch For

- Is the child excessively fast if if trying to compensate for poor precision? Or does the child display anxiety about being fast enough? (e.g., often wants to know if his or her time is "good").
- Observe associated movements when the child is executing a line within the track. Overflow movements around the mouth or of the tongue may be especially important.

59

### Clinical Use of Visuomotor Precision

Subtest recommended for children referred for:

- poor visuomotor difficulties (e.g., handwriting or drawing skills).
- suspected social and behavioral difficulties to assess for comorbid motor control problems.
- poor performance on graphomotor tasks in general.

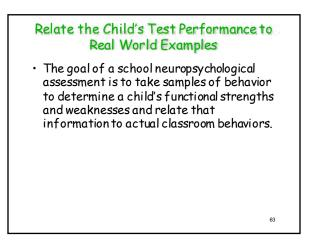
60

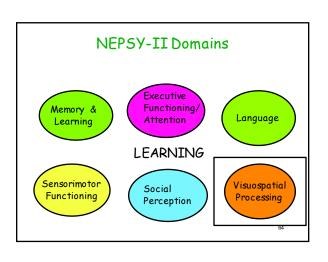
### Good Narrative Example

The majority of Peter's scores on tasks measuring fine motor coordination were at an expected level for his age. Basic coordination through finger tapping was adequate and equal in both hands. On increasingly more complex imitation of motor sequences, Peter's performance was slightly below an expected level. On this task, he sometimes struggled to initially coordinate the movement, so he slowed his pace to obtain accuracy. At other times, he had difficulty with maintaining the sequence of movements in a repetitive manner. Complex coordination can impact daily tasks, such as buttoning and using eating utensils, which are reported by his parents as challenging for Peter.

### Good Narrative Example

When asked to imitate hand positions, Peter's performance was considerably stronger when using his dominant, right hand than when using his left hand, as he tended to transpose the position of his fingers on his left hand for the more complex items. When required to trace a path within a given visual framework, his completion time and accuracy were at an expected level for his age, but Peter frequently lifted his pencil in order to maintain accuracy to stay within the lines upon changing directions. He was highly determined to stay within the track and occasionally used his non- dominant hand in an attempt to avoid lifting the pencil from the page (in order to follow the rules), while adjusting the grip of his dominant hand. Thus, pencil control for forming letters and maintaining alignment with handwriting is challenging.

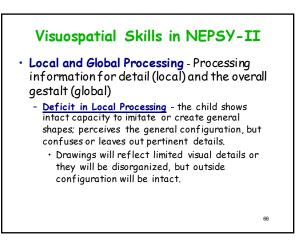


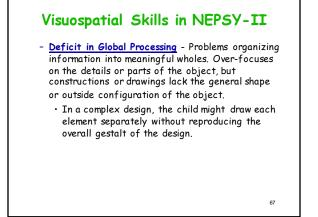


# Visuospatial Skills in NEPSY-II Visual Perception - the capacity to perceive and recognize shapes and objects accurately (e.g., matching, identifying gestalts). Acuity is relatively intact, but visual perception impaired. Spatial Processing - the capacity to understand the orientation of visual information in 2- and 3- dimensional space. At a high level, it permits visualization of elements in 3-dimensions, the estimation of distances, and mental rotation or construction in 3-D space.

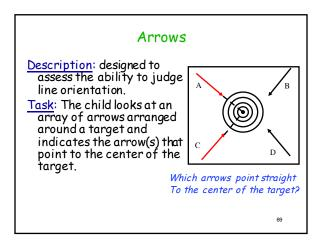
- Visuoconstructional Skills the capacity to combine visual and spatial processing with manual skills. Problem
- can be spatial-perceptual and/or manual-motor.
   Occasionally good individual skills but cannot combine.

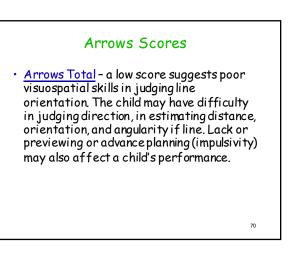
65





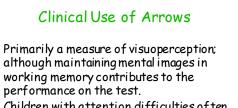
Subtest	Age
• Arrows	5-16
<ul> <li>Block Construction</li> </ul>	3-16
• Design Copying	3-16
• Geometric Puzzles	3-16
• Picture Puzzles	7-16
• Route Finding	5-12





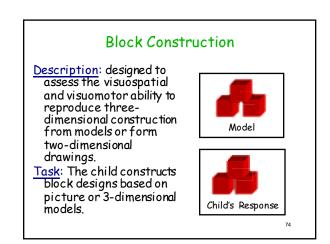
### Behaviors to Watch for

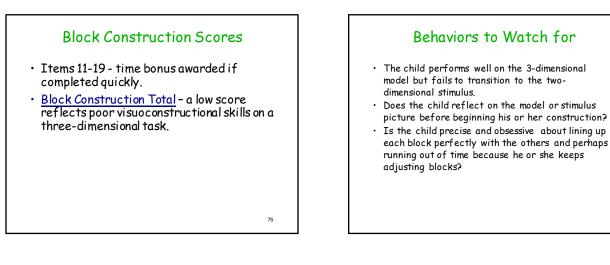
- Impulsivity: if the child is impulsivity or inattentive, direct the child's attention to each of the arrows before allowing a choice to be made. If the child consistently chooses impulsively, note this on the Record Form, interpret results cautiously, and discuss this observation in your report.
- Does the child continue to try to trace the path to the center of the target despite reminders not to?
- Does the child make significantly more errors on one side of space than on the other? Have you noted visual field errors in any other testing?

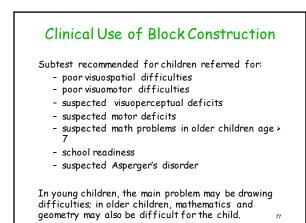


 Children with attention difficulties often perform poorly on this test, not due to poor visuoperception, but rather due to poor attention to detail and impulsive responding.

NEPSY-II Subtests: Visuospatial Processing	I
Subtest	Age
• Arrows	5-16
$\bullet$ Block Construction	3-16
• Design Copying	3-16
• Geometric Puzzles	3-16
• Picture Puzzles	7-16
• Route Finding	5-12
	73

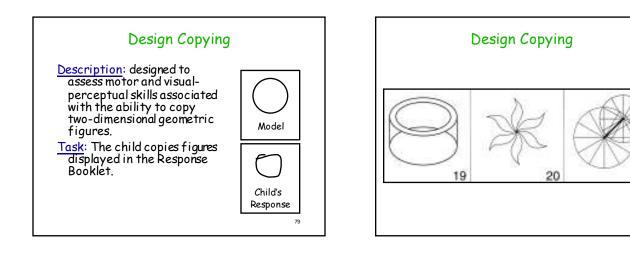


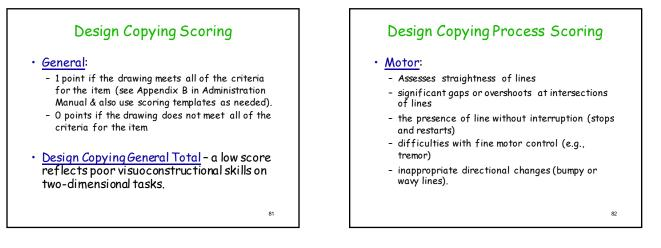


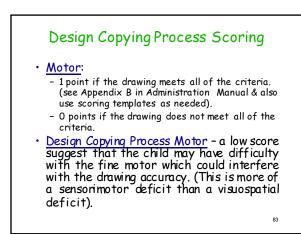


### NEPSY-II Subtests: Visuospatial Processing

Subtest	Age
• Arrows	5-16
<ul> <li>Block Construction</li> </ul>	3-16
• Design Copying	3-16
• Geometric Puzzles	3-16
• Picture Puzzles	7-16
• Route Finding	5-12







Design Copying Process Scoring

### • <u>Global</u>:

- ability to reproduce the general gestalt or idea of the design stimulus (e.g., a drawing of a square looks generally like a square, with four sides of approximately equal length).
- the ability to understand figure-ground effects and part-whole relationships.
- the directionality of lines.
- the orientation of the designs on the page or features of the design compared to a guide-point
- relative location of multiple objects.
- relation of the size of the design reproduced by the child to the size of the design stimulus.

84

21

### **Design Copying Process Scoring**

- <u>Global</u>:
  - 1 point if the drawing meets all of the criteria. (see Appendix B in Administration Manual & also use scoring templates as needed).
  - O points if the drawing does not meet all of the criteria.
- <u>Design Copying Global Score</u> a low score suggests that the child may have difficulty representing the overall gestalt of the design, resulting in problems identifying the overall configuration of the design.

### Design Copying Process Scoring

### • Local:

- assesses the presence of design features that make the design reproduced by the child appear exact: the presence of correct relationships between the features of the design and the accuracy of the number of details, shapes, and sizes of the drawing.
   Design Copying Local Score - a low score suggests
- that the child has difficulty accurately representing the design features, which results in distorted representations of the designs.
  Design Copying Process Global versus Local - this
- contrast score will indicate whether there is a significant difference between the global and local process scores.

### Design Copying Process Scoring

 <u>Design Copying Process Total</u> (Motor Score + Global Score + Local Score = Total Process Score) - should be similar to the Design Copying General Total with a low score suggesting poor visuoconstructional skills on two-dimensional tasks.

Instrument / Subtest	Well Below Expected Level	Below Expected Level	Slightly Below Expected Level	At Expected Level	Slightly Above Expected Level	Above Expected Level	Well Above Expected Level
	Visu	ial-Motor	Copying S	kills			
Design Copying General Score Copying simple to complex designs on paper.				26-50%			
Design Copy Process Total: The fine motor contribution to the overall visual-motor task.			(7)				
Design Copying Process Motor: This score represents the motor output portion of the overall score.			(6)				
<ul> <li>Design Copying Process Global: Ability to recognize the overall configuration of the design.</li> </ul>				(10)			
<ul> <li>Design Copying Process Local: Ability to recognize details of the design.</li> </ul>				(9)			
A low Design Copying difficulty with the fir accuracy. (This is mor deficit).	Processs nemotor re of ase	core sug which co nsorimot	gests tl uld inter or defic	hat the o rfere wi cit than	child may th the d a visuosp	/ have rawing atial	88

### Behaviors to look for on Design Copy

- Does poor performance seems to be due to regulatory factors (executive functions) rather than spatial, detail, or fine motor processing deficits?
- Notice to see if the child approaches the task deliberately or impulsively.
- Watch for the ordering and sequencing required to ensure the reproduced designs fit within the allotted space.
- Watch for overflow movements of head and shoulders, around the mouth, or involuntary tongue movements.
- Note the quality of the pencil grip.

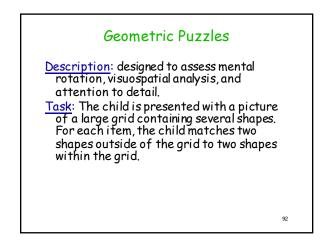
89

test.

85

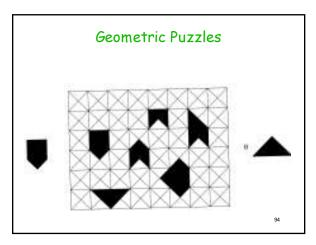
### Clinical Use of Design Copying Subtest recommended for children referred for: - a wide range of developmental disorders. - suspected mathematics disorder - suspected reading disorder - suspected ADHD - suspected ADHD - suspected language problems - suspected language problems - suspected motor and visuospatial difficulties Design Copying correlates with reading and writing measures, indicating that children referred for general academic issues should be administered the

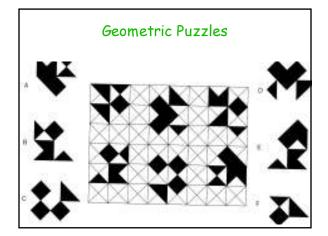
Subtest	Age
• Arrows	5-16
<ul> <li>Block Construction</li> </ul>	3-16
• Design Copying	3-16
• Geometric Puzzles	3-16
<ul> <li>Picture Puzzles</li> </ul>	7-16
• Route Finding	5-12

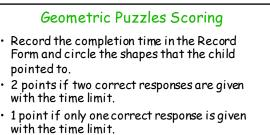


### Geometric Puzzles Directions

I will show you some pages of pictures like this one. Each page has a large box with black shapes in it. On the side of the page are two black shapes that exactly match two shapes in the large box. The shapes may have been turned around to another position but they still match exactly. Point to the two shapes in the large box that match the shapes on the side.







- O points if no correct responses are given with the time limit or for no response.
- <u>Geometric Puzzles Total Score</u> a low score suggests difficulty with visuospatial perception including mental rotation.

### Clinical Use of Geometric Puzzles


- Subtest recommended for most assessment batteries.
- Should be administered when the referral question is related to visuoperceptual or visuomotor difficulties.
- It is recommended that this subtest be administered with Design Copying. The clinician must determine if the problem is related to motor, constructional, or perceptual problems.


97

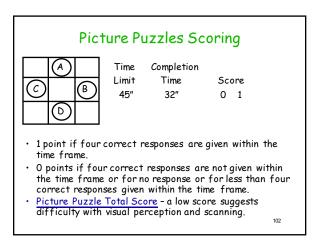
### NEPSY-II Subtests: Visuospatial Processing Subtest Age Arrows 5-16 Block Construction 3-16 Design Copying 3-16 Geometric Puzzles 3-16 Picture Puzzles 7-16 Route Finding 5-12

98

# <section-header><text>







### Behaviors to Watch for

- Does the child study the whole picture and the puzzle pieces carefully before making a choice, or is he/she impulsive?
- Were you able to redirect the child to look at all of the pictures? Could the child maintain attention when directed?
- Does the child use verbal mediation to arrive at a response?
- Does the child seem to attend better to real objects in the pictures than he/she did to the Geometric Puzzles that used abstract shapes?

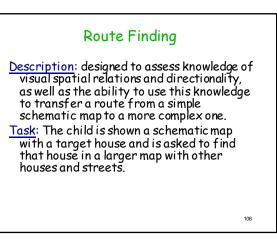
103

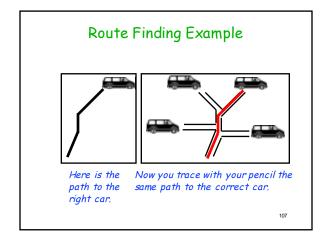
## Clinical Use of Picture Puzzles

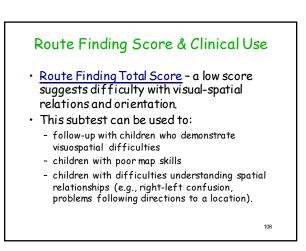
Subtest recommended for children referred for:

- suspected perceptual difficulties
- suspected visuoconstructive difficulties
- suspected visuomotor difficulties
- school readiness
- Picture Puzzles should be administered when the child performs poorly on complex tests of visuomotor or visuoconstructional abilities such as Design Copying, and it is unclear whether the problem is related to motor, constructional, or perceptual problems.
- Low performance on Picture Puzzles and/or Arrows may also be related to inattention.

	NEPSY-II Subtests: /isuospatial Processing		
	Subtest	Age	
	• Arrows	5-16	
	<ul> <li>Block Construction</li> </ul>	3-16	
	• Design Copying	3-16	
	• Geometric Puzzles	3-16	
	• Picture Puzzles	7-16	
$\Rightarrow$	• Route Finding	5-12	
			105

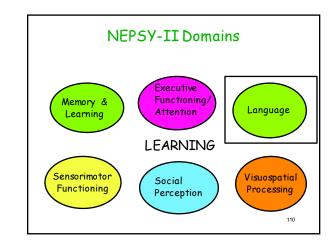




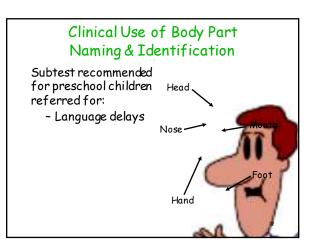


### Behaviors to Watch for

- Does the child turn his/her head to see the stimulus from another angle?
- Does the child reflect on the task before tracing and making his/her choice, or is the child impulsive?
- Some children with good visual-spatial abilities will not trace the simple route first, but will point directly to the correct target house. This is permissible. But for the very impulsive child who is incorrect, you should remind the child to trace the simple route before making his or her choice.



NEPSY-II Subtests: Language Functioning		
Subtest	Age	
• Body Part Naming & Identification	3-4	
Comprehension of Instructions	3-16	
<ul> <li>Oromotor Sequences</li> </ul>	3-12	
<ul> <li>Phonological Processing</li> </ul>	3-16	1
<ul> <li>Repetition of Nonsense Words</li> </ul>	5-12	
<ul> <li>Speeded Naming</li> </ul>	3-16	1
<ul> <li>Word Generation</li> </ul>	3-16	
General Assessment Subtest		111



### Body Part Naming and Identification

<u>Description</u>: designed to assess confrontation naming and name recognition, basic components of expressive and receptive language.

Task: For the Naming items, the child names the parts of the body on a figure of a child or on his or her own body. For the Identification items, the child points to corresponding parts of the body on a figure as the examiner names them aloud.

113

109

### Body Part Naming & Identification Scores

- <u>Body Part Naming Total Score</u> a low score suggests poor expressive skills, or poor vocabulary, or poor word finding. The examiner should be aware that a low score may be reflective of poor knowledge of body parts only and not global expressive or vocabulary deficits. Look to the other assessment and real life data to validate an expressive language deficit.
- <u>Body Part Identification Total Score</u> a low score suggests poorly developed receptive vocabulary (general or specific to body parts).

Body Part Naming & Identification Scores

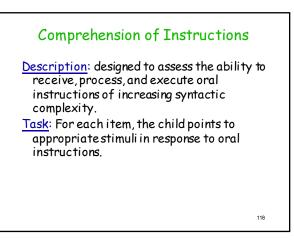
• Body Part Naming versus Body Part Identification Contrast Scales Score - a low contrast score indicates potential expressive language problems. The low score indicates that the child is performing lower than expected on an expressive naming task, given his or her knowledge of body parts. A high contrast score is unusual and may be related to motivation. A high contrast score may suggest that the child may not be motivated to show body parts after having named them successfully.


115

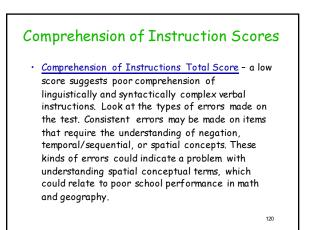
Behaviors to Watch for

- As this subtest is for younger children, it is opportune to observe the child's articulation. Are there stable misarticulations (e.g., "the" is always /f/) or do sounds that are misarticulated fluctuate?
- Poor eye contact and lack of relatedness.

NEPSY-II Subtests: Language Functioning	
Subtest	Age
<ul> <li>Body Part Naming &amp; Identification</li> </ul>	3-4
Comprehension of Instructions	3-16
Oromotor Sequences	3-12
<ul> <li>Phonological Processing</li> </ul>	3-16
<ul> <li>Repetition of Nonsense Words</li> </ul>	5-12
<ul> <li>Speeded Naming</li> </ul>	3-16
<ul> <li>Word Generation</li> </ul>	3-16







### Comprehension of Instruction Scores

 <u>Behavioral Observations (Asks for</u> <u>Repetitions Total)</u> - report the percentage of the standardization (D.2) and/or clinical sample (D.5) that exhibited one of both of these clinical behaviors. A high number of asking for repetitions could suggest a failure to comprehend verbal instructions, or confusion, or a hearing loss.

### Behaviors to Watch for

- Impulsive responding, which may start before you have completed the instructions.
- Does he/she become more confused as the amount of language increases?
- Does the child appear to have a working memory problem (cannot remember the whole instruction on the longer items)?
- Does the child have more problems on one type of instruction than another (e.g., negation, visual-spatial terms)?

### Clinical Use of Comprehension of Instructions

Subtest recommended for children referred for:

- language delays
- suspected autistic disorder
- suspected language disorder
- suspected reading disorder
  suspected emotional disturbance
- suspected emotional distu
- school readiness
- suspected academic difficulties

Children with overt language deficits or children presenting with aggressive, poorly controlled behavior should also be evaluated for language difficulties with this subtest.

123

121

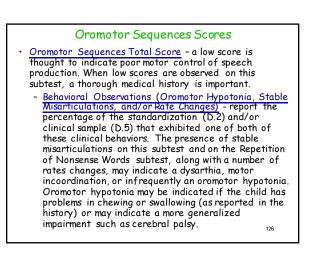
### NEPSY-II Subtests: Language Functioning Subtest Age Body Part Naming & Identification 3-4 Comprehension of Instructions 3-16 3-12 Oromotor Sequences 3-16 Phonological Processing Repetition of Nonsense Words 5-12 Speeded Naming 3-16 Word Generation 3-16 124

### **Oromotor Sequences**

<u>Description</u>: designed to assess oromotor coordination.

Task: The repeats articulatory sequences until the required number of repetitions is reached.

> • Example: Say this five times: Sally sells seashells at the seashore



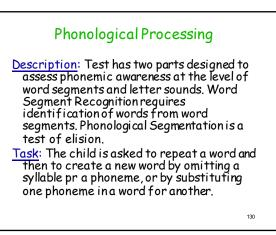
### Behaviors to Watch for

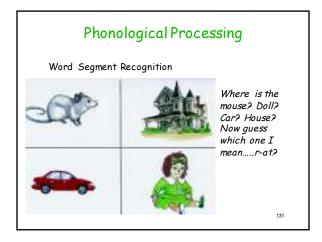
- Oromotor dyspraxia may be evident as poor articulation to the degree that it diminishes the intelligibility of speech or as telegraphic speech in children who have better comprehension.
- No speech impairment, but poor performance on this subtest.
- Does this relate to classroom performance in reading or language?


### 127

### Clinical Use of Oromotor Sequences Subtest recommended for children referred for: - language or motor delays to ensure basic vocalmotor coordination skills are intact. - suspected ADHD - suspected comorbid ADHD with learning disabilities - suspected reading disorder - Fetal Alcohol Syndrome - suspected academic problems

NEPSY-II Subtests: Language Functioning		
Subtest	Age	1
• Body Part Naming & Identification	3-4	1
<ul> <li>Comprehension of Instructions</li> </ul>	3-16	1
• Oromotor Sequences	3-12	1
<ul> <li>Phonological Processing</li> </ul>	3-16	
• Repetition of Nonsense Words	5-12	1
<ul> <li>Speeded Naming</li> </ul>	3-16	
<ul> <li>Word Generation</li> </ul>	3-16	]
		129







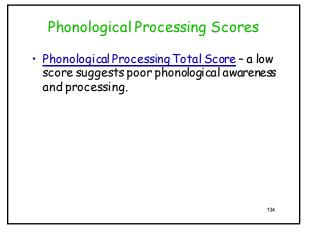
### Phonological Processing

• Part 2: Phonological Segmentation

 The child creates a new word by omitting a word segment (syllable) or letter sound (phoneme) or by substituting one phoneme for another.

Say "sound" "Now say the same word but replace the "sss" with "huh"

133



### Behaviors to Watch For

- Impulsivity of choice. In Word Segment Recognition (Part 1), does the child look at all three pictures? Were you able to redirect the child to look at all three pictures?
- Guessing does not necessarily point to attention problems but may indicate real difficulty with the task.
- Does picture reinforcement help on Word Segment Recognition (Part 1)?
- Incorrect sequencing of sounds; confusion in trying to formulate the new sequence.
- Difficulty with working memory on the longer items (31-45) but success prior to that.

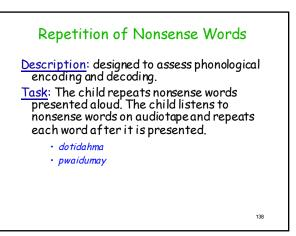


Subtest recommended for children referred for:

- language delays
- suspected reading decoding difficulties
- school readiness
- suspected academic problems



### NEPSY-II Subtests: Language Functioning Subtest Age Body Part Naming & Identification 3-4 3-16 Comprehension of Instructions Oromotor Sequences 3-12 Phonological Processing 3-16 Repetition of Nonsense Words 5-12 Speeded Naming 3-16 Word Generation 3-16 137



### Repetition of Nonsense Words Scores

- <u>Repetition of Nonsense Words Total Score</u> a low score suggests poor ability to analyze phonologically novel words and to articulate them.
  - Behavioral Observations (Stable <u>Misarticulations</u>) - report the percentage of the standardization (D.2) and/or clinical sample (D.5) that exhibited one of both of these clinical behaviors. The presence of stable misarticulations on this subtest and on the Oral Motor Sequences subtest may indicate a dysarthia.

### Behaviors to Watch for

- Producing the correct syllables in the wrong order (missequencing).
- Stressing the wrong syllable frequently, although this is not an error. Discuss in the narrative of the report.
- Do results on this subtest compare in level of performance to those on Phonological Processing?

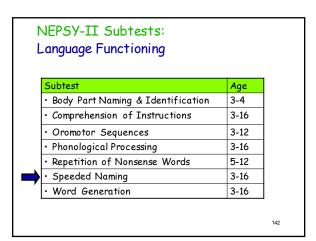
140

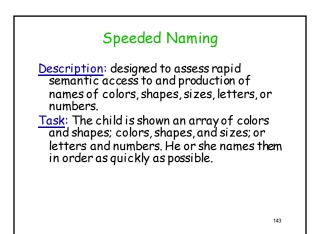
### Clinical Use of Repetition of Nonsense Words

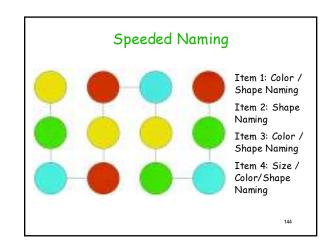
Subtest recommended for children referred for: - language delays

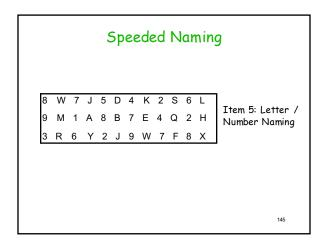
- suspected reading difficulties (children who perform poorly on Phonological Processing may be given this test to help differentiate phonological awareness and segmentation problems from encoding of phonological information into short-term memory.
- suspected attentional problems
- suspected below normal intellectual abilities

141







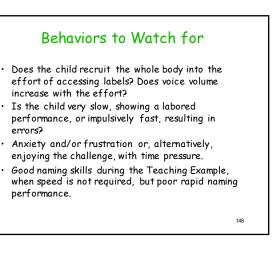


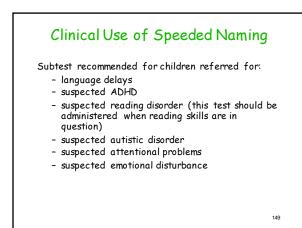


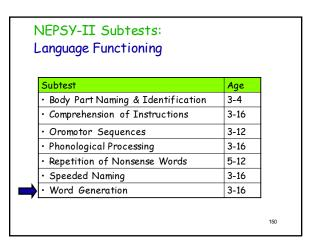
# Speeded Naming Interpretation

Look at the interaction between speed and accuracy:

	Slow Completion Time	Fast Completion Time
Few Errors	Deliberate, careful	Good skills
Many Errors	Poor performance	Impulsive
	•	147







### Word Generation

<u>Description</u>: designed to assess verbal productivity through the ability to generate words within specific semantic and initial letter categories.

Task: The child is given a semantic or initial letter category and asked to produce as many words as possible in 60 seconds.

### Word Generation

<u>Item 1: Animals</u> - name as many animal names in 60 seconds.

Item 2: Food or Drink - name as many examples of food or drink in 60 seconds.

 $\underline{\text{Item 3: "S" words}}$  - name as many words that start with the letter "S"

 $\underline{\text{Item 4: "F" words}}$  - name as many words that start with the letter "F"

### Word Generation Scoring

- The repetition of a word generated by the child should not be considered a correct response for that item.
- If the child states a word in two different items (animal and an "S" word snake), count both as correct.
- The repetition of a plural word or different tense should not be considered a correct response for that item (e.g., only 1 point for pie and pies).
- The repetition of a word in a diminutive form should not be considered a correct response for that item (e.g., only 1 point for pig and piggy).
- The repetition of a word using an adjective that does not distinguish it as a different member of the category is incorrect (e.g., only 1 point for bear, furry bear, and big bear).

153

151

### Word Generation Scores

- Word Generation Semantic Total Score low scores may indicate poor executive control of language production, poor inhibition and ideation, or poor vocabulary knowledge. Look for loss of set errors (producing words outside of the specific category) or a lack of monitoring to avoid repeating words. A poverty of words produced may reflect a poor vocabulary as well.
- <u>Word Generation Initial Letter Total Score</u> the initial letter categories require more efficient executive functions than semantic word generation.


154

152

### Word Generation Scores

Word Generation Semantic versus Initial Letter <u>Contrast Scaled Score</u> - high scores indicate that the child is able to produce language adequately and out forth effort on the task but does not have a good search strategy to retrieve information that is not categorically organized. Low scores are unusual, and would indicate less developed semantic association networks relative to overall word knowledge. Children with very good verbal repetition skills but poor comprehension may show this unusual pattern.

155



### Clinical Use of Word Generation

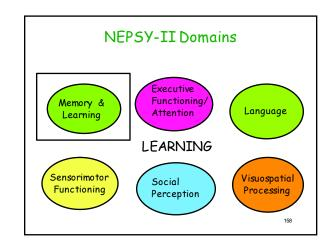
Subtest recommended for children referred for:

- difficulty with initiating or sustaining verbal behavior (e.g., children with low verbal output in general)
- suspected ADHD
- suspected comorbid ADHD with learning disabilities
- suspected autistic disorder

The clinical groups that show deficits on this test suggest that executive functioning deficits in combination with language deficits contribute to poor performance on this test.

157

161



### Memory in the NEPSY-II

- Memory is the capacity to acquire and retain information. The ability to retain the information is influenced by the child's development in that area. Memory problems can be secondary to problems with EF/Atten., Language, & Visuospatial Processing.
- Poor language skills = Poor Verbal Memory
- Generalized memory deficits are rarely seen in children, unless they have significant cognitive deficits.
- Different aspects of verbal and nonverbal memory and learning are assessed, making NEPSY-II's domain more comprehensive than NEPSY's
- Immediate and delayed memory are assessed to test memory decay in several areas.

### NEPSY-II Subtests: Memory and Learning

Subtest	Age
• List Memory / List Memory Delayed	7-12
• Memory for Designs / Delayed	3-16
	5-16
• Memory for Faces / Delayed	5-16
• Memory for Names / Delayed	5-16
Narrative Memory	3-16
<ul> <li>Sentence Repetition</li> </ul>	3-6
• Word List Interference	7-16

## List Memory / List Memory Delayed Description: designed to assess verbal learning, rate of learning, and the role of interference in recall for verbal material. Task: The child is read a list of words several times, recalling them after each presentation. A delayed task assesses longterm memory for words.

### List Memory

- 15 words are read to the child by the examiner at a rate of one word per second.
- The child is instructed to "Tell me all the words you remember. Say the words in any order you want".
- Record the child's responses verbatim on the Record Form.




List	Trial 1	List Memory
store	water	List Mentory
рирру	boat	<ul> <li>Boat was repeated twice in the same list - repetition error</li> </ul>
finger	finger	
window	puppy	
grass	store	<ul> <li>Non-List Word (Novel) - a word</li> </ul>
letter	cat	that is not on either the word list
fish	fish	of the interference list (e.g.,
pupil	boat (R)	kitten).
winter	<del>kitten-</del>	<ul> <li>Count the number of correct</li> </ul>
cat		words recalled for each trial
pencil		(trials 1-5).
fence		
teacher		

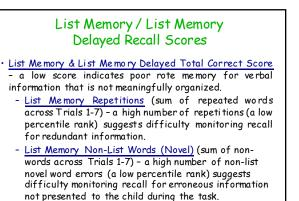
### List Memory / List Memory Delayed Recall

- Trial 6 (Interference) the child is read a new list of words and asked to recall them.
- Trial 7 (Immediate Recall) the child is asked to recall the words from the first list.
- Delayed Recall after a 25-35 minutes delay after completing Trial 7, the child is asked to recall the words from the first list.

164

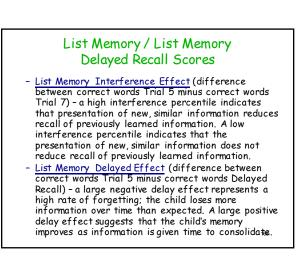
166





### List Memory / List Memory Delayed Recall Scores

- List Memory Wrong List Words (Interference) (sum of wrong list words across Trials 6 & 7) a high number of interference errors (words from the interference list recalled on the first list) indicates that recall accuracy is negatively impacted (high error rates) by presentation of information that is similar to the target words (interference).
   List Memory Learning Effect (correct words Trial 5 minus correct words Trial 1) a high learning effect
- minus correct words Trial 1) a high learning effect (high percentile rank) suggests a good ability to memorize verbal material and benefit from repeated exposure. A low learning effect (low percentile rank) suggests that recall does not improve despite repeated exposure to stimuli, perhaps due to low effort or a auditory processing deficit.



### Behaviors to Watch for on List Memory

- Is the child focused on listening to the list as it is being administered?
- Does the child present overt signs of active memorizing, such as silent rehearsal, closing his/her eyes, or putting head down when listening to the words in order to shut out distractions? Or was the child's performance characterized by more automatic production of the words as they come to mind?
- Does the child use clustering techniques as a good memory strategy?
- Does the child seem to try to recall the words in order, though it is not required?

### Behaviors to Watch for on List Memory Delayed

- Does the child seem to struggle to recall words? Is performance significantly worst than on Trial 5 (compute LM Delay Effect), suggesting memory decay/?
- Does he/she have a strategy for recall?
- Does the child make self-deprecating remarks about his/her memory before attempting to recall the list?

170

 Does the child perform better then on the immediate List Memory, suggesting slow consolidation of the information?

### Clinical Use of List Memory / List Memory Delayed

Subtest recommended for children referred for:

- suspected language delays
- suspected ADHD
- suspected traumatic brain injury
- suspected autistic disorder

Poor memorization skills may interfere with a variety of academic functions.

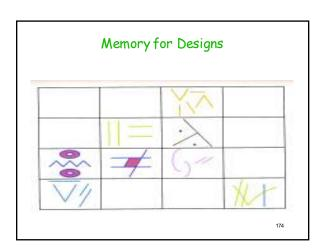
171

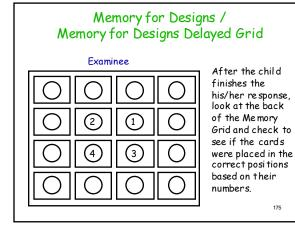
### NEPSY-II Subtests: Memory and Learning Subtest Age List Memory / List Memory Delayed 7-12 Memory for Designs 3-16 Memory for Designs Delayed 5-16 Memory for Faces / Delayed 5-16 Memory for Names / Delayed 5-16 Narrative Memory 3-16 Sentence Repetition 3-6 Word List Interference 7-16 172

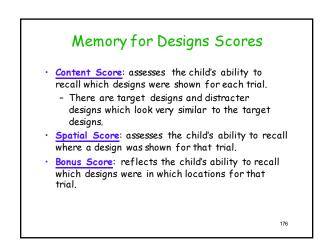
# Memory for Designs

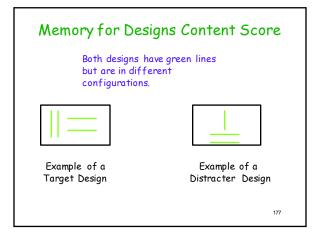
Description: designed to assess spatial memory for novel visual material.

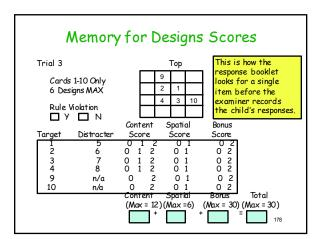
<u>Task</u>: The child is shown a grid with four to ten designs on a page, which is then removed from view. The child selects the designs from a set of cards and places the cards on a grid in the same location as previously shown. A delayed task assesses long-term visuospatial memory.

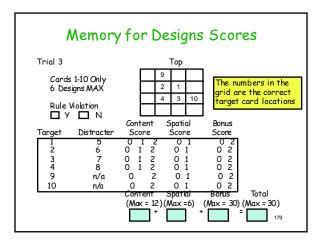


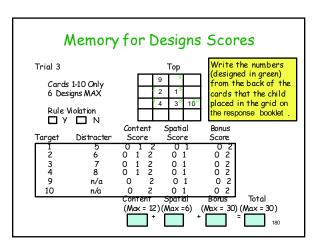


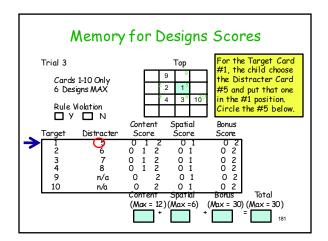


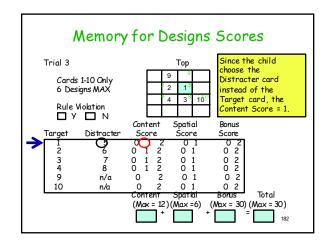


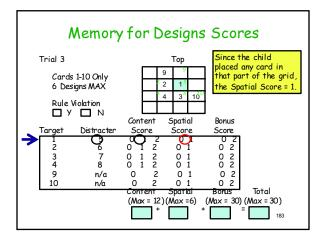


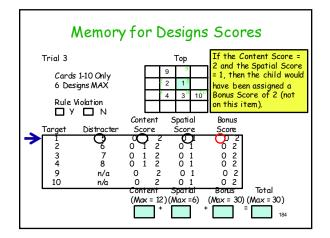


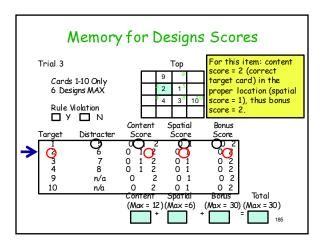


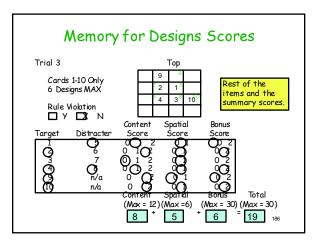













### Memory for Designs

On the last trial of Memory for Designs the examiner says to the child:

"Remember where you saw the designs in the page because I will ask you about them again in a little while."

This prompt alerts the child to the delayed portion of the test.



### Behaviors to Watch for on Memory for Designs

- Does the child attend closely to directions or is he/she impulsive in reaching for the cards and placing them before the direction are complete?
- If the child has to be reminded to out the designated number of cards in the grid , is he/she more attentive to this number on the next trial?
- How does the child's ability to remember the design (Content) compare to the child's ability to recall the location (Spatial)? How does this relate to classroom performance?

189

187


## Memory for Designs Delayed This subtest is designed to assess longterm visuospatial and visual detail memory 15-25 minutes after Memory for Designs.

- Materials Needed:
  - Record Form
  - Memory for Designs Cards (20)
  - Memory Grid
- Do not discontinue

190

### Memory for Designs Delayed

- Shuffle the cards 1-20 and place them in a stack in front of the child.
- Say: "Remember the page I showed you earlier with ten designs? Pick the designs you saw on these cards. Put the cards in the same place here (point to the grid) as you saw them on the page. Do not remove the cards when you are done".
- If the child places more than 10 cards say, "Remember, do not put more than 10 tens in the grid."



### Memory for Designs / Memory for Designs Delayed Scores

- Memory for Designs versus Memory for Designs Delayed Contrast Score:
  - Low Memory for Designs versus Memory for Designs Delayed suggests a high rate of forgetting for visual details and spatial location.
  - High Memory for Designs versus Memory for Designs Delayed Contrast Score suggests that memory for visual information consolidates over time, yielding better memory functioning over time.

193

### Memory for Designs / Memory for Designs Delayed Scores

 Behavioral Observations (Memory for Designs and Memory for Designs Delayed Rule Violations) - report the percentage of the standardization (D.2) and/or clinical sample (D.5) that exhibited one of both of these clinical behaviors. Rule violations suggest a failure to comprehend the instructions (receptive language deficit), or a failure to maintain the cognitive set of instructions to complete the task (an executive dysfunction), or poor attention and impulsivity.

### Behaviors to Watch for on Memory for Designs Delayed

- Is the child confident in his/her ability to remember or does the child state he/she will not be able to remember?
- How does the child's ability to perform on an immediate visuospatial memory task compare to the child's delayed recall ability for visuospatial information? Is memory decay observed or does the child appear to consolidate more information over time? How does this relate to classroom performance?

195

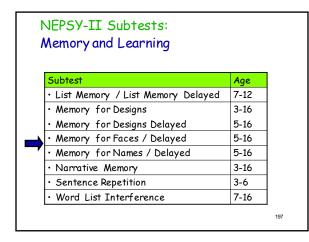
### Clinical Use of Memory for Designs

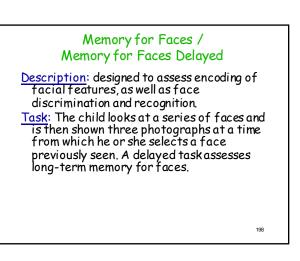
194

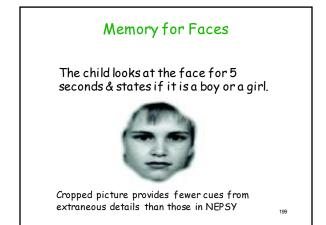
196

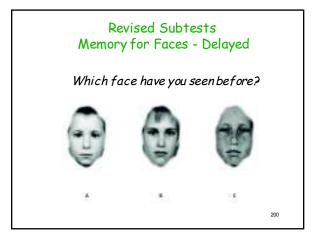
Subtest recommended for children referred for:

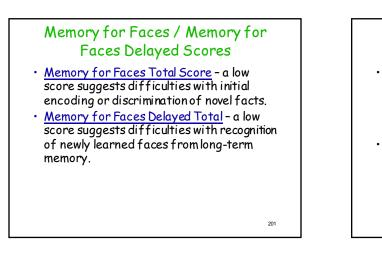
- suspected local or global perceptual deficits.
- suspected mathematic disorder
- suspected autistic disorder
- suspected Asperger's disorder
- suspected acquired brain injury

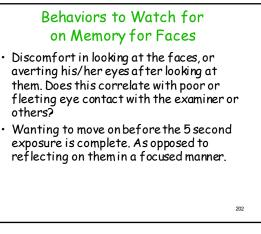




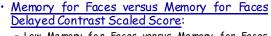








### Memory for Faces / Memory for Faces Delayed Scores



- Low Memory for Faces versus Memory for Faces Contrast Score suggests a higher rate of forgetting than expected for newly learned faces.
- High Memory for Faces versus Memory for Faces Delayed Contrast Score suggests that face recognition improves with consolidation over time.

203



Behavioral Observations (Memory for Faces and Memory for Faces Delayed Spontaneous Comments) report the percentage of the standardization (D.2) and/or clinical sample (D.5) that exhibited one of both of these clinical behaviors. The presence of spontaneous comments can indicate that the child has difficulty maintaining the cognitive set required to work within the demands of the task. Spontaneous comments can also reflect impulsivity or socially inappropriate behaviors. The base rate of this behavioral observation should be considered in combination with the child's case history and presenting problems.

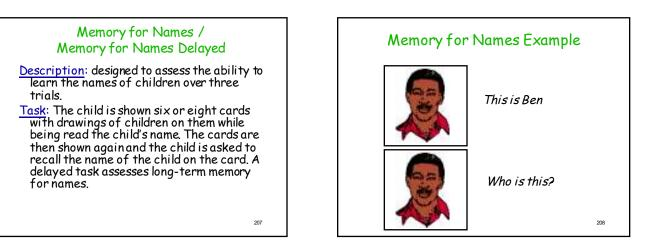
### Clinical Use of Memory for Faces

Subtest recommended for children referred for:

- suspected ADHD
- suspected mathematic disorder
- suspected autistic disorder
- suspected Asperger's disorder
- suspected emotional disturbance
- suspected language disorder

If the referral question concerns symptoms of an autism spectrum disorder or problems with social skills (including children with unusual, explosive, or aggressive behavior), the Memory for Faces subtest should be administered.

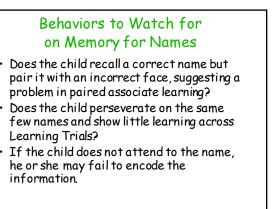
### NEPSY-II Subtests: Memory and Learning Subtest Age List Memory / List Memory Delayed 7-12 Memory for Designs 3-16 Memory for Designs Delayed 5-16 Memory for Faces / Delayed 5-16 Memory for Names / Delayed 5-16 Narrative Memory 3-16 Sentence Repetition 3-6 Word List Interference 7-16 206



### Memory for Names / Memory for Names Delayed Scores

- <u>Memory for Names (Immediate) Total Score</u> a low score suggests difficulties with verbal-visual associative learning.
- <u>Memory for Names Delayed Total Score</u> a low score suggests that the child has difficulty retaining verbal-visual associative learning pairs.
- <u>Memory for Names Immediate and Memory for</u> <u>Names Delayed Total Scaled Score</u> - a low score for suggests poor learning and retrieval of verbal labels for visual information.

209

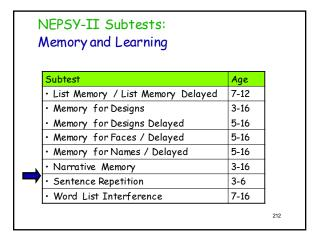


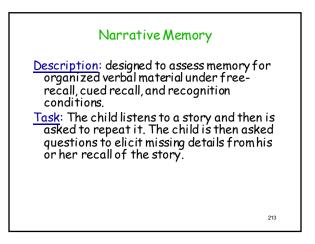


Subtest recommended for children referred for:

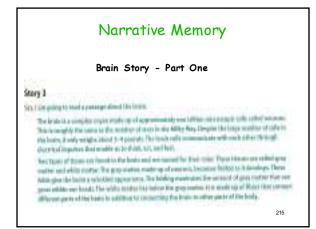
- suspected language impairments
- suspected learning disabilities

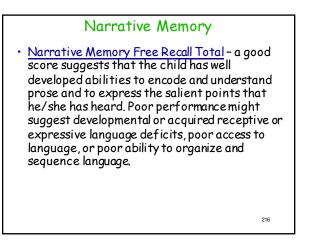
Memory for Names is an important measure related to the development of early language skills (e.g., naming).











#### Narrative Memory

- Narrative Memory Free & Cued Recall Total Score:
  - Low Free Recall and Low Free & Cued Recall Total Scores - indicates poor ability to express organized information; encoding deficits may also exist.
  - Low Free Recall and Average to High Free & Cued Recall Total Score - indicates adequate encoding of information into memory but needs verbal prompts to help access that information, reflecting a problem of memory search or expressive language.

217

#### Narrative Memory

 Low Recognition Total Score (ages 3-10 only) - a low recognition score suggests that providing information in a format that does not require active recall and expressive language skills does not improve memory functioning; in conjunction with a low Free & Cued Recall Total score indicates significant encoding difficulties.

218

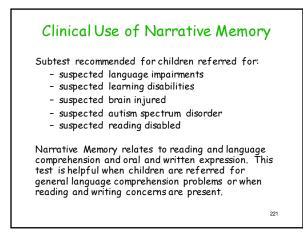
#### Narrative Memory

- Free & Cued Recall versus Recognition Contrast Score (ages 3-10 only):
  - Low Free & Cued Recall versus Recognition Contrast Scaled Score - suggests that recognition memory is significantly better than free recall, indicating a retrieval deficit or an expressive language problem. The child's performance on Free & Cued Recall was lower than expected given his or her recognition performance.
  - High Free & Cued Recall versus Recognition Contrast Scaled Score - an unusual finding that suggest superior free recall versus recognition; may suggest fading effort.

219

#### Behaviors to Look for on Narrative Memory

- The child remembers only the beginning or the end of the story.
- The child remembers the gist of the story but not the details.
- Failing to recall many details in Free Recall, but recalling well with cueing. This suggests an accessing or expressive problem, or a problem with executive functions. The information is there, but the child cannot access it or cannot organize the narration. This may occur developmentally in young children.
- Failing to recall efficiently on either the Free Recall or the Cued Recall trials. This suggests that the child did not encode the information as it was being processed. Attention? Language Delay?



#### NEPSY-II Subtests: Memory and Learning Subtest Age List Memory / List Memory Delayed 7-12 Memory for Designs 3-16 Memory for Designs Delayed 5-16 Memory for Faces / Delayed 5-16 Memory for Names / Delayed 5-16 Narrative Memory 3-16 3-6 Sentence Repetition 7-16 Word List Interference

#### Sentence Repetition

- Description: designed to assess the ability to repeat sentences of increasing complexity and length.
- Task: The child is read a series of sentences and asked to recall each sentence immediately after it is presented.

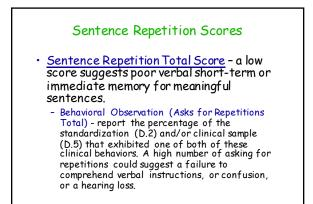
#### Scoring:

complex.

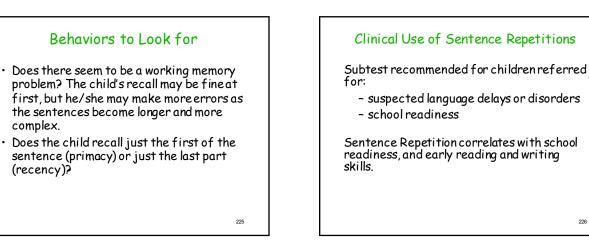
(recency)?

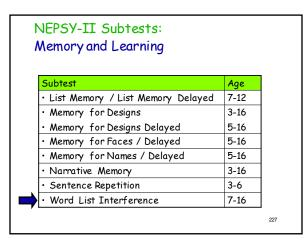
- 2 points for no errors
- 1 point for one or two errors
- O points for three or more errors or for no response

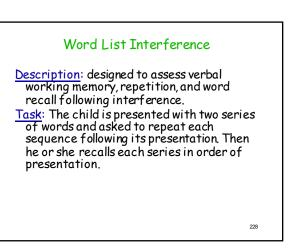
223



224







	Word List	· Interference	
Nam.		Testome -	Page Score
1	Repetition That	Ruppine	
	A show will boat	th run mich cein	
	Rotal Theb	0.780 1007 (000	
	A. What was the live group of specific		A-31221212
	2. Total ours the second prospiral seconds?		20044 (B) (A)
	Regelition That		
-	A many well-late	E chair they when	8.1.1
	Recoil Plant		
	A. Whit was the first group of words?		A CONTRACTOR OF A DESCRIPTION OF A DESCRIPANTE A DESCRIPANTE A DESCRIPANTE A DESCRIPTION OF A DESCRIPTION OF
_	R. What was the second group of words?		PERSONAL PROPERTY.
P_	Broardwiner Takes		
	A film harts gran hort	# 1pt Franks com app	1.1.2
	Benall Trats		
	A little was the first sense of seader		- 10110110
	3. What was the second group of several?		100000000000000000000000000000000000000
*	Presentations Trade		1.1.2
	in. ald-field-book-generit	8. het she's paragraphies	
	Recall Walls		2-2-10-00
	A. What was the first group of work?		1.
-	3. What use the accord group of words?		a second s
*	Report Rises Trials		4 2 4
	A plate-eat-lamp-plote-timp	8. tap-bas-class-back-rug	
	Field Trials		10000000000
	. A. What was the first group of people!		Contraction of the local division of the loc
	31. What was the amond group of south?		and the state of t
96.	Report Block Trials		0.1.2
	A wrighter all tell play	B upon gall-shore processor	
	Recall Walk		THE REAL PROPERTY.
	A What was the fast googo of work?		1.
-	If. What ture the second group of words?		the second se

#### Word List Interference Scoring

#### RepetitionItems:

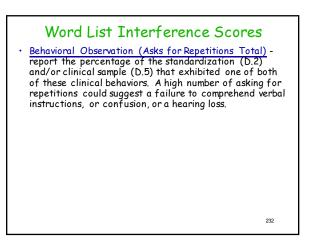
- 2 points if the child repeats all words for both Repetition Trials in the correct order
- 1 point if the child repeats all words for one Repetition Trial in the correct order.
- O points if the child does not repeat all words for both Repetition Trials in the correct order or for no response.

#### Recall Trials:

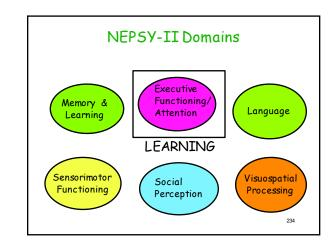
- 2 points if the child recalls all words for the Recall Trial in the correct order
- 1 point if the child recalls all words for the Recall Trial but not in correct order
- O points if the child does not recall all words for the Recall Trial or for no response 230

#### Word List Interference Scores

- Word List Repetition Total Score a low repetition total score suggests a limited capacity in working memory, possibly related to language difficulties.
- Word List Interference Recall Total a low recall score suggests limited capacity to maintain information in working memory in the presence of interfering stimuli and multitasking requirements.
- Word List Repetition versus Recall Contrast Score a low contrast score indicates that for the level of memory span, the child has difficulty managing competing information in working memory. A high contrast score is an atypical finding as it would suggest that the child has very good ability to manage the interfering effects of competing information in working memory at their span level. This could be related to poor attention or inconsistent effort.



## Clinical Use of Word List Interference Subtest recommended for children referred for: suspected working memory impairments suspected receptive language disorder The repetition function provides an estimate of the integrity of the initial verbal registration and the phonological loop. The recall component is useful in determining the degree to which competing information disrupts working memory performance and the ability of the child to dual-task.



#### **Executive Functions and Attention**

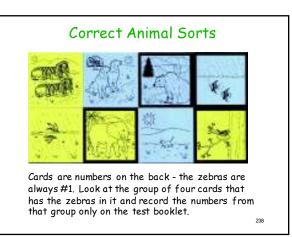
**Executive Functions** (EF) and **Attention** are multidimensional concepts that contain related processes. Both concepts require **Self-Regulation** and have some common subprocesses.

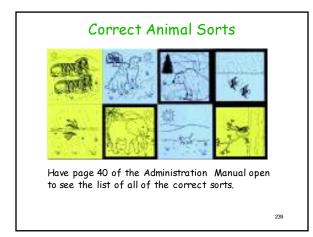
The Executive Functions are subserved by the frontal areas & connections. They include:

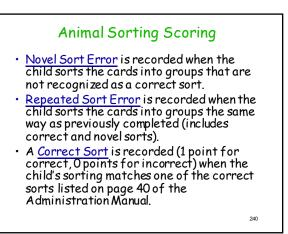
- Activities that are necessary for achieving an objective:
- Strategic Planning
- Flexibility
- Regulation of Action based on feedback from the environment (Barkley, 1997)

Subtest	Age
Animal Sorting	7-16
• Auditory Attention and Response Set !	5-16
• Clocks	7-16
• Design Fluency	5-12
• Inhibition !	5-16
• Statue	3-6

# Animal SortingDescription: Designed to assess the ability to<br/>formulate basic concepts, to transfer<br/>those concepts into action (sort into<br/>categories), and to shift set from one<br/>concept to another.Task: Child sorts 8 cards into two self-<br/>initiated categories of 4 each.Timing: The child is allowed 360 seconds to<br/>complete as many sorts. Time is cumulative<br/>- stop the time between sorts if<br/>instructions are given.







#### Animal Sorting

- Animal sorting does not require the child to respond verbally.
- Do not ask for a description of the 4 card sorting classification/categorization used by the child (note: this is different from the D-KEFS Card Sorting task).
- Do not write down on the test booklet any of the child's verbal responses because it may encourage the child to talk more.
- Correct sorting is based solely on the card numbers and not what the child says.

241

#### Interpreting Animal Sorting Scores

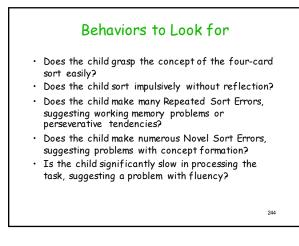
- <u>Animal Sorting Combined Scaled Score</u> a low score suggests poor initiation, cognitive flexibility, and poor self-monitoring; poor conceptual knowledge.
  - <u>Animal Sorting Total Correct Sorts</u> a low score suggests poor initiation or sustained effort, poor conceptual reasoning or semantic knowledge.
  - <u>Animal Sorting Total Errors</u> a high number of errors suggests poor self-monitoring of responses for redundant behaviors or rule violations, or idiosyncratic conceptual reasoning.

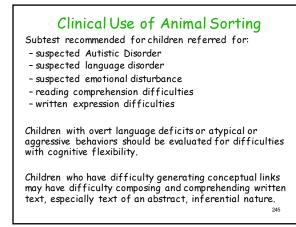
242

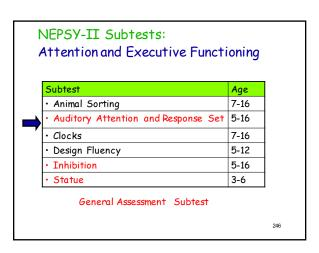
#### Interpreting Animal Sorting Scores

#### Process Scores

- <u>Animal Sorting Total Novel Sort Errors</u> a high number of novel sort errors suggests idiosyncratic or immature reasoning.
- <u>Animal Sorting Total Repeated Sort Errors</u> a high number of repeated sort errors suggests poor cognitive flexibility and self-monitoring.








#### Auditory Attention and Response Set

<u>Description</u>: Part 1: Auditory Attention designed to assess selective and sustained auditory attention. Part 2: Response Set designed to assess selective, sustained, and an added shifting attention component.


Task: The child listens to words from the CD and touches the appropriate colored circle. <u>Timing</u>: The CD controls the timing of the test.


247

#### Auditory Attention Item Recording listen Put the record с form on a clip DED 1 ο с board and look square с over the top of it now с to see the child's yellow с i responses. but с Write "R" for red, "Y" for yellow, "B" blue с i for blue, and K RED 1 0 с for black in the there с square next to take с the word spoken yellow i on the CD. с 248



Comm					ecording:
listen			с		Commission errors:
RED	1	0	с		•response that is
square			с		not within the 2-
now	R		$\bigcirc$		second interval
yellow			c	i	•correct response
but			с	1	2 times in 2 secs.
blue	В		с	i	•An incorrect
RED	1	0	$\bigcirc$	1	response.
there			c		
take			с		]
yellow			с	i	

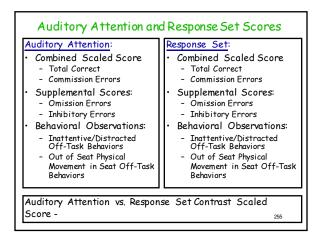


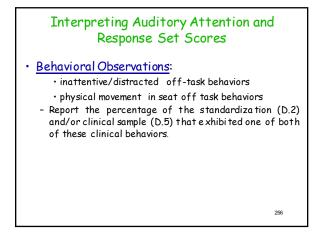


#### **Response Set Item Scoring**

 On Part B - Response set, the child is instructed to touch the yellow circle when the word "red" is heard, touch the red circle when the word "yellow" is heard, and touch the blue circle when the word "blue" is heard.

listen			с		7 Commission and
BLUE		0	c		inhibitory
but	B		с		errorsare
take			с		scored similarly as on Part 1:
that			с	i	Auditory
RED	1	0	с	1	Attention
put			с	i	
Yellow		0	с		
empty	R		с		
thing			с		]
row			с	i	



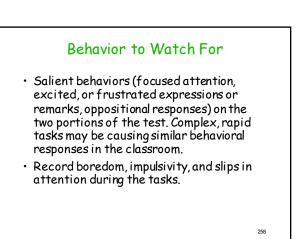


#### Interpreting Auditory Attention and Response Set Scores

#### Auditory Attention vs. Response Set Contrast Scaled Score:

- Low Contrast Scaled Score (Response Set < Auditory Attention) may suggest that the child has greater difficulty on tasks that provoke impulsive reactions. The attentional load of working memory and executive control worsens sustained attention abilities.
- High Contrast Scaled Score (Response Set > Auditory Attention) is atypical and suggests improved sustained attention when the cognitive load is increased; may be related to inattention on simple tasks but challenged by harder tasks.

257

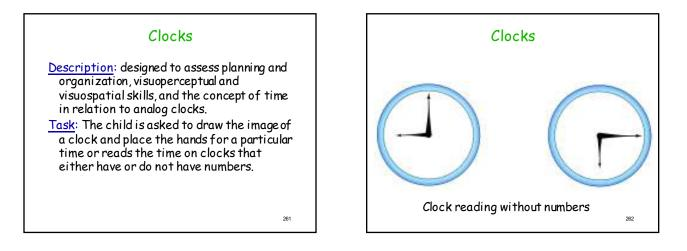


#### Clinical Use of Auditory Attention and Response Set

Subtest recommended for children referred for:

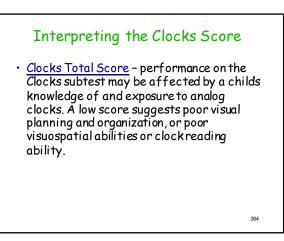
- attentional difficulties
- problems with behavioral regulation when additional multitasking demands or competing stimuli (e.g., distracters) are present.
- ADHD (poor response set)
- suspected Mathematics Disorder (poor auditory attention)
- suspected Language Disorder (poor auditory attention)
- suspected Asperger's Disorder (poor auditory attention)
- suspected Emotional Disturbance (poor auditory attention)

#### NEPSY-II Subtests: Attention and Executive Functioning Subtest Age Animal Sorting 7-16 Auditory Attention and Response Set 5-16 Clocks 7-16 Design Fluency 5-12 Inhibition 5-16 Statue 3-6 General Assessment Subtest 260



#### Scoring Clocks

- For items 1-2 and 9-10, record the manner in which the child draws the numbers on the clock.
  - Under the Sequencing (Seq) column circle A if the child draws the anchor numbers first (12, 3, 6, & 9) or
  - Circle S if the child draws the numbers in serial order (1-2-3-4....12) or reverse serial order (12-11,10-9,...,1).
- Use the scoring guide in Appendix A and the scoring templates for numbers, contour, hands, and center scores.
- · Clock Total Scaled Score is generated.



#### Behaviors to Look for

- Is planning apparent or is performance random in arranging numerals on the clock face?
- Are numbers very large or very small, suggesting poor motor control or expansiveness on the former or anxiety/obsessiveness on the latter?
- After the child has completed the test you may wish to ask how many minutes the space between numbers represents in order to determine knowledge of time concepts on the analogue clock.

265

#### Clinical Use of the Clocks Test

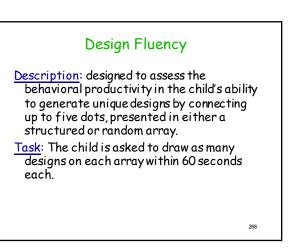
Subtest recommended for children referred for:

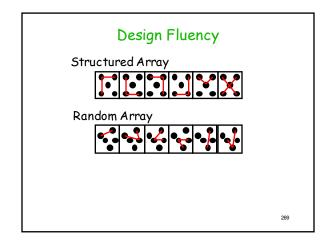
- suspected ADHD
- suspected Reading and Language Disorder
- suspected Emotional Disturbance
- And to a lesser degree:
- suspected Asperger's Disorder
- suspected Autistic Disorder
- suspected Mathematic Disorder

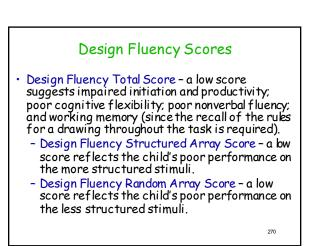
Clocks correlates with math computational and reasoning skills and written and oral expression, and should be used when children present with math or writing difficulties.

266

NEPSY-II Subtests: Attention and Executive Functioning Subtest Age 7-16 Animal Sorting 5-16 Auditory Attention and Response Set 7-16 Clocks Design Fluency 5-12 Inhibition 5-16 Statue 3-6 General Assessment Subtest 267







#### Behaviors to Look for

- Do poor graphomotor skills appear to affect performance negatively?
- Does the child appear to forget the rules?
- Does the child monitor his/her work to catch errors? Is the child anxious or impulsive?
- Does the child use strategies (e.g., varying designs in a systematic fashion)?
- Does the child draw complex and elaborated figures? This may reduce the number of figures produced. 271

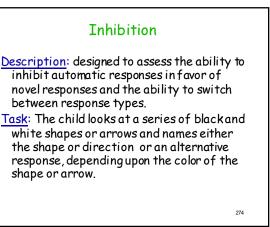
#### Clinical Use of Design Fluency

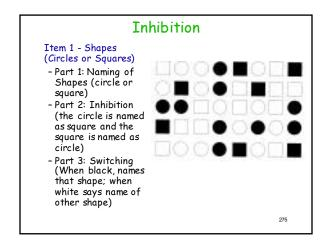
Subtest recommended for children referred for:

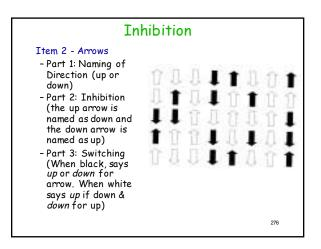
- executive dysfunction (difficulty with mental flexibility)
- suspected Autistic Disorder (a core deficit in autistic children - poor cognitive flexibility)
- suspected language delay of disorder
- suspected learning disability and comorbid ADHD

The test should be administered when difficulty with cognitive flexibility and processing speed are suspected.

Subtest	Age
Animal Sorting	7-16
Auditory Attention and Response Se	5-16
Clocks	7-16
Design Fluency	5-12
· Inhibition	5-16
· Statue	3-6







#### Inhibition (Naming) Scores

- Naming Combined Scaled Score integrates error rate and time with an emphasis on accuracy of performance over speed. A low score may indicate slow speed or very poor accuracy.
  - Naming Total Completion Time & Naming Total Errors - low scores may reflect poor naming ability, or slow processing speed, or may reflect a high number of self-corrected errors.
    - Slow Naming Total Completion Time & low or average number of Naming Errors - indicates slow psychomotor speed or a specific problem related to accessing semantic information.
       Slow Naming Total Completion Time & high
      - number of Naming Errors indicates naming problem or poor self-monitoring.

277

## Inhibition (Naming) Scores Naming Process Scores: Naming Uncorrected Errors - When the Naming Errors Score is high, evaluate for uncorrected and self-corrected errors. A high number of uncorrected errors suggests that the child fails to recognize errors as they occur. The inability to recognize errors may suggest poor language skills or poorly developed self-monitoring. Naming Self-Corrected Errors - A high number of self-corrected errors indicates that the child recognizes a mistake when he or she hears it and that self-monitoring of performance is occurring. These children may be impulsive and make simple mistakes in their work but have the

#### Inhibition (Inhibition) Scores

- <u>Inhibition Combined Scaled Score</u> integrates error rate and time with an emphasis on accuracy of performance over speed. A low score indicates poor inhibitory control; however, performance could be due to very slow speed with few impulsive errors or a very high error rate with relatively good speed.
  - Inhibition Total Completion Time & Inhibition Total Errors low completion time scores suggest slow processing speed and high error rates must be interpreted in light of uncorrected and self-corrected errors.
    - Slow Inhibition Total Completion Time and low or average number of Inhibition Errors - suggests that inhibitory demands slow down cognitive processing speed.
    - Slow Inhibition Total Completion Time and high number of Inhibition Errors - suggests an impulsive response style with poorly controlled output.

#### Inhibition (Inhibition) Scores

#### Inhibition Process Scores:

ability to catch themselves.

- Inhibition Uncorrected Errors When the Inhibition Total Errors Score is high, evaluate for uncorrected and self-corrected errors. A high number of uncorrected errors suggests that the child fails to recognize errors as they occur. The inability to recognize errors may suggest poor language skills or poorly developed self-monitoring.
- Inhibition Self-Corrected Errors A high number of self-corrected errors indicates that the child recognizes a mistake when he or she hears it and that self-monitoring of performance is occurring. These children may be impulsive and make simple mistakes in their work but have the ability to catch themselves.

#### Inhibition (Switching) Scores

- Inhibition Switching Combined The Switching score from the Inhibition test are to be reported here in the shifting attention section. Low Inhibition Switching Combined score integrates error rates and completion time with more weight given to accuracy than speed. High scores indicate good control of switching (shifting attention) skills. Low scores could indicate very slow switching speed or poor control over switching behavior. Time and error scores should be evaluated separately to determine the reason for poor performance.
- Switching Total Completion Time and Switching Total Errors - Slow switching time and low or average number of switching errors suggests that cognitive processing is slowed by switching demands. Slow switching time and a high number of switching errors suggests switching demands can result in poor inhibition due to an impulsive approach. The child may have problems with impulsivity and cognitive flexibility.

#### Inhibition (Switchig) Scores

#### Switching Process Scores:

- <u>Switching Uncorrected Errors</u> when high errors rates are observed, evaluate the corrected versus uncorrected error rates. High uncorrected errors indicate that the child has poor self-monitoring skills.
- <u>Switching Self-Corrected Errors</u> Selfcorrected errors are reflective of good selfmonitoring behavior. High rates of selfcorrected errors indicate problems controlling switching behavior but with some compensatory self-monitoring behavior present.

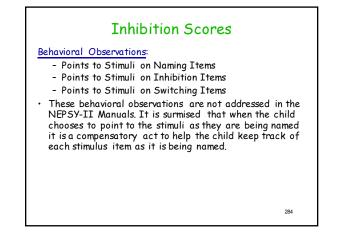
282

#### Inhibition Contrast Scores

- Naming versus Inhibition Contrast Score a low scores indicate that the child performed poorly on the inhibitory task compared to children with similar levels of initial naming speed.
- Inhibition versus Switching (see Attentional Processes -Shifting Attention section) Contrast Score - low scores indicate that a child did poorly on the switching aspect of the test relative to his or her level of inhibitory control. Sometimes low scores are a result of the increased cognitive load and the child lose the cognitive set to perform the task.
- Total Errors a low score is the sum of all errors across all three conditions and must be interpreted in light of uncorrected and self-corrected errors.

283

285



### Behaviors to Watch For

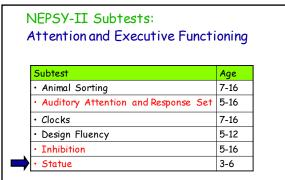
- Did problems occur in only one condition (Naming, Inhibition, or Switching) or did they occur across conditions? Was the child able to inhibit response in the Inhibition condition, but not able to inhibit and shift set in the Switching condition?
- Did problems occur in Naming condition only (could be naming or language problems). Compare performance to Speeded Naming and Memory for Names and other language tests.
- Did inattentiveness when directions were given or during the test influence performance?

#### Clinical Use of the Inhibition Test Subtest recommended for children referred for:


- ADHD
- suspected mathematics disorder
- suspected language disorder
- suspected emotional disturbance

The test performance is effected by additional cognitive functions such as naming speed, working memory, and oromotor fluency.

286



General Assessment Subtest



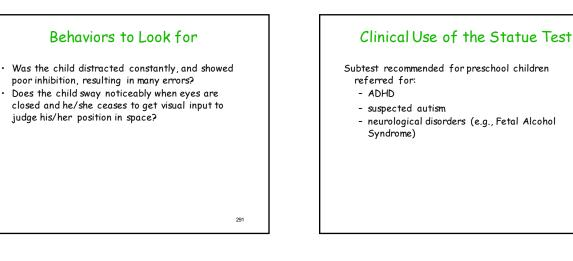
#### Statue Scores

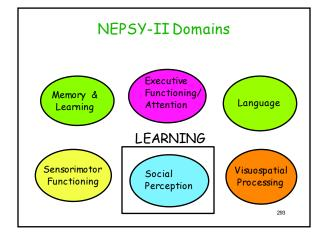
<u>Statue Total</u> - a low score is thought to reflect poor inhibitory control and motor persistence.

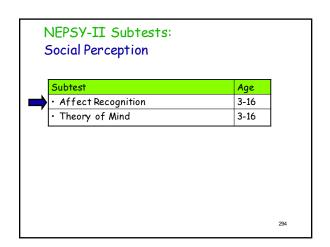
- Body Movement Inhibitory Error a low percentile rank indicates that the child was not able to remain still for the prescribed period of time without exhibiting extraneous body movements. This is a good predictor of hyperactivity.
- Eye Opening Inhibitory Error a low percentile rank indicates that the child was not able to follow the directions to keep his or her eyes closed (poor receptive language skills) or had trouble maintaining his or her cognitive set.
- <u>Vocalization Inhibitory Error</u> a low percentile rank indicates that the child was not able to follow the directions to keep his or her eyes closed (poor receptive language skills) or had trouble maintaining his or her cognitive set.

## Behaviors to Look for Does the child become anxious with his/her eyes closed? If the child's upset, discontinue the test and note the behavior. Other children who have difficulty standing still may keep opening their eyes a bit or moving slightly as if to test the examiner. Such performance may be scored in a standard way, assuming that the score reflects the child's real performance. However, the interpretation of the score should be guarded - did the child's motivation influence the score?

290




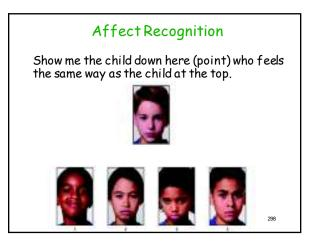





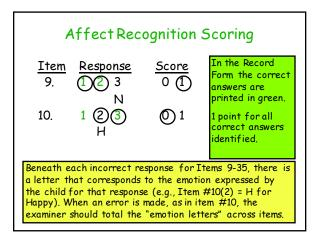
#### Affect Recognition

- Description: designed to assess the ability to recognize affect (happy, sad, anger, fear, disgust, and neutral) from photographs of children's faces in four different tasks.
- Task: In one task, the child simply states whether or not two photographs of children's faces depict faces with the same affect. In a second task, the child selects two photographs of faces with the same affect from 3-4 photos. In a third task, the child selects one of the four faces that depicts the same affect as a face at the top of a page. Finally, the child is briefly shown a face and from memory selects two photos that depict the same affect as in the face previously shown.



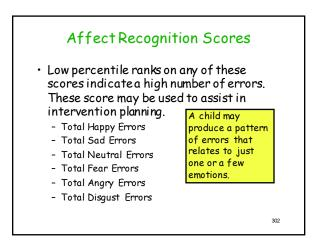






#### Affect Recognition Scores

 <u>Affect Recognition Total</u> - a low score suggests poor recognition of emotion in facial expressions. Children with low scores may have trouble with reciprocal relationships. Low scores may occur in children with poor visual attention, visual discrimination, or face recognition.



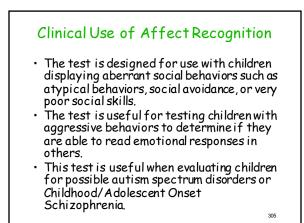
#### Affect Recognition Scores

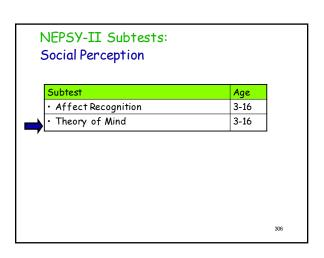
301

303

• <u>Behavioral Observations (Spontaneous</u> <u>Comments</u>) - report the percentage of the standardization (D.2) and/or clinical sample (D.5) that exhibited one of both of these clinical behaviors. A high base rate compared to either the standardization or clinical samples indicates that the child had difficulty inhibiting extraneous responses.

# Behaviors to Look for Impulsivity: not attending to faces before dentifying emotions. Apparent confusion in identifying neutral aces, misinterpreting them as mad. Mediating each of his/her choises by alking his/her way through the dentification of emotions.





#### Theory of Mind

- <u>Description</u>: designed to assess the ability to understand mental functions such as belief, intention, emotion, imagination, and pretending, as well as the ability to understand that others have their own thoughts, ideas, and feelings that may be different from one's own and the ability to understand how emotion relates to social context and to recognize the appropriate affect given various social contexts.
- Task: In the Verbal task, the child is read various scenarios or shown pictures and is then asked questions that require knowledge of another individual's point of view to answer correctly. In the Contextual task, the child is shown a picture depicting a social context and asked to select a photo from 4 options that depicts the appropriate affect of one of the people in the picture.

#### Theory of Mind - A Core Deficit in Autism Spectrum Disorders

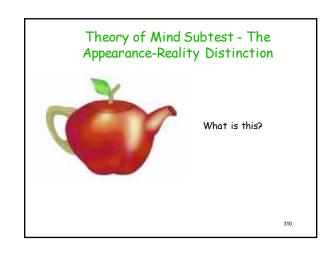
"Theory of Mind" refers to the ability to infer the full range of mental states: Beliefs Desires Emotions Deception Imagination Intentions


#### Theory of Mind

307

309

- To Be Able To Reflect on One's Own and Other's Minds.
- Deficits Cause Problems Understanding:
  - Another Person's Intentions
  - When Someone is Joking, Lying, or Deceiving
  - That Others Don't Know What You Are Doing If They Have Not Been Present.
  - Figurative language







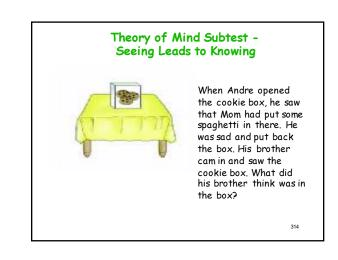
Who can hug a dolphin in real life: Ming, Sheryl, or Luz? Ming lives by the ocean (point). Her daddy lets her swim with the dolphins. Sheryl had a dream last night (point). In her dream she hugged a dolphin. Luz loves to read about dolphins (point). 312



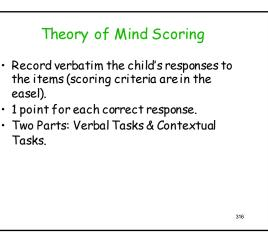


Denise and Emily are sisters. Mama says they are like two peas in a pod. What does that mean?

313



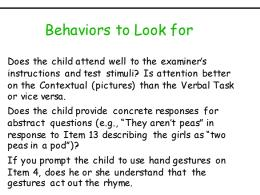




#### Theory of Mind Scores

- <u>Theory of Mind Total Score</u> a low score suggests poor ability to comprehend perspectives, experiences, and beliefs of others; or poor ability to match appropriate affect to contextual cues.
  - Theory of Mind Verbal Score a low score suggests that any deficits in the ability to comprehend perspectives, experiences and beliefs of others may be related to language deficits.

317



#### Clinical Use of Theory of Mind

Part of the referral battery for:

- Social/Interpersonal Differences
- Attention/Concentration
- Behavior Management
- Any concerns about social perception

This test is useful for evaluating a child with atypical/stereotypical behavior, social avoidance, poor social skills, and/or aggressive behavior to determine if he or she is able to understand another's perspective.

#### The Diagnosis of Autism Spectrum Disorders Should Be Advanced By Standardized Assessment of a Child's:

- Theory of Mind,
- Affect Recognition
- Facial Recognition Memory for Faces more sensitive format

**Presentation Outline** 

- NEPSY-II Overview
- How to Administer the NEPSY-II tests continued

How does the NEPSY-II fit within a school neuropsychological conceptual model?

• A case study illustration

321

319

#### **Reporting NEPSY-II Scores**

- The NEPSY-II generates many scores.
- To the untrained examiner, it would be difficult to know how to interpret all of the scores.
- The question arises what scores should be reported in a psychoeducational / school neuropsychological assessment report?

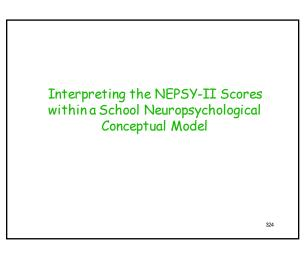
322

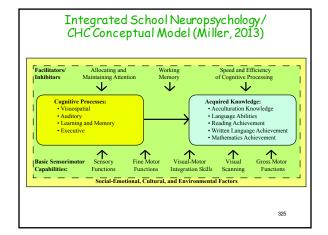
320

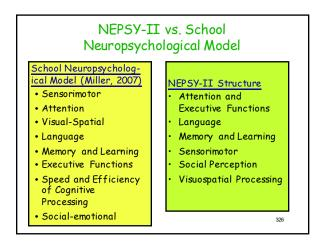
#### Reporting NEPSY-II Scores

#### • General Suggested Guidelines:

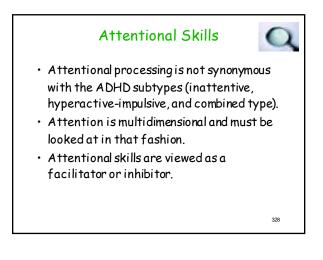
- Some of the overall performance indicators for each test should be reported in an integrated table. A table can be generated for each conceptual area that was assessed (e.g., memory and learning).
- Some of the process-related scores (error analyses) should be reported in the narrative only if they are significant.
- The behavioral observations should be reported in the narrative only if they are significant.



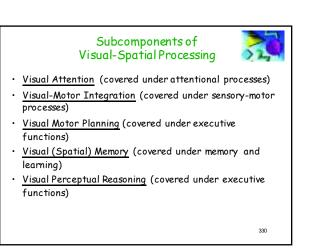




Subcomponents of Sensory-Motor Functions			
Sch Neuro Model:	NEPSY Coverage:		
Sensory Functions Visual Auditory Kinesthetic Olfactory	<ul> <li>Not directly measured; supplement with Dean- Woodcock if needed.</li> <li>Fingertip Tapping does involve some somatosensory processing</li> </ul>		
Motor Functions Fine Motor Coordination Gross Motor Coordination	<ul> <li>Design Copying (General Total and Motor Process scores)</li> <li>Fingertip Tapping</li> <li>Imitating Hand Positions</li> <li>Manual Motor Sequences</li> <li>Visuomotor Precision</li> </ul>		



Subcomponents of Attention		
Sch Neuro Model:	NEPSY Coverage:	
<ul> <li>Selective/focused attention</li> </ul>	• Auditory Attention and Response Set	
<ul> <li>Sustained attention</li> </ul>		
• Executive Functions: Cognitive Flexibility	<ul> <li>Response Set part of AARS</li> <li>Inhibition (Switching)</li> </ul>	
• Attentional Capacity	• Not asse sse d	
<ul> <li>Attention measured on Behavioral Rating Scales</li> </ul>	• Not asse sse d: supplement with BASC-2 or equivalent	




Subcomponents of Visual-Spatial Processing			
Sch Neuro Model	NEPSY Coverage:		
<ul> <li>Visual-Spatial Perception: Visual Motor Constructions and error analyses</li> </ul>	Block Construction		
<ul> <li>Visual-Spatial Perception: Visual Discrimination and Spatial Localization</li> </ul>	<ul> <li>Arrows</li> <li>Picture Puzzles</li> <li>Route Finding</li> </ul>		
<ul> <li>Visual-Spatial Reasoning: Visuospatial Analyses with and without Mental Rotations</li> </ul>	Geometric Puzzles		
<ul> <li>Sensorimotor Skills: Visual Scanning/Tracking</li> </ul>	• Picture Puzzles		
<ul> <li>Sensorimotor Skills: Visual- Motor Integration Skills</li> </ul>	• Design Copying		

Sch Neuro Model:	NEPSY Coverage:		
• Auditory/Phonological Processing	<ul> <li>Phonological Processing</li> </ul>		
<ul> <li>Speed, Fluency, and Efficiency of Processing Facilitator/Inhibitor: Performance Fluency: Oral Motor Fluency</li> </ul>	Oromotor Sequences     Repetition of Nonsense Words		
<ul> <li>Speed, Fluency, and Efficiency of Processing Facilitator/Inhibitor: Performance Fluency: Naming Fluency</li> </ul>	• Speeded Naming		
<ul> <li>Speed, Fluency, and Efficiency of Processing Facilitator/Inhibitor: Performance Fluency: Retrieval Fluency</li> </ul>	• Word Generation		
<ul> <li>Acquired Knowledge: Language Skills: O ral Expression</li> </ul>	• Body Part Naming and Identification		
<ul> <li>Acquired Knowledge: Language Skills: Receptive Language</li> </ul>	<ul> <li>Body Part Identification</li> <li>Comprehension of Instructions</li> </ul>		

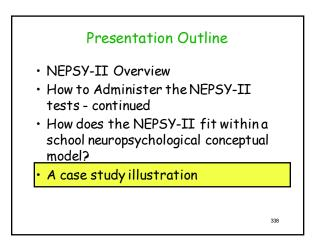
Subcomponent	Subcomponents of Memory & Learning			
Sch Neuro Model:	NEPSY Coverage:			
• Verbal Immedia te Memo ry	<ul> <li>List Memory</li> <li>Narrative Memory</li> <li>Sentence Repetition</li> </ul>			
<ul> <li>Visual Immediate Memo ry</li> </ul>	<ul> <li>Memory for Designs</li> <li>Memory for Faces</li> </ul>			
• Verbal-Visual Associative Memory	• Memory for Names			
<ul> <li>Verbal Long-Term (Delayed) Memory</li> </ul>	• List Memory (Delayed)			
		333		

(Delayed) Memory	Memory for Designs (Delayed)
	Memory for Faces (Delayed)
• Verbal-Visual Associative (Delayed) Long-Term Memory	Memory for Names (Delayed)
• Working Memory • Facilitators/Inhibitors	Word List

Sch Neuro Model	NEPSY Coverage:
• Cognitive Flexibility (Set Shifting): Verbal Set Shifting	<ul> <li>Inhibition (Condition 2 - Switching)</li> </ul>
<ul> <li>Cognitive Flexibility (Set Shifting): Verbal and Visual Set Shifting</li> </ul>	• Auditory Attention and Response Set: Response Set (Condition 2)
• Concept Generation	• Animal Sorting
• Planning, Reasoning, & Problem Solving: Visual Deductive Reasoning	• Clocks
• Response Inhibition	<ul> <li>Inhibition (Condition 2 - Inhibition)</li> </ul>
	• Statue
<ul> <li>Speed, Fluency, and Efficiency of Processing Facilitators/Inhibitors: Performance Fluency: Figural Fluency</li> </ul>	• Design Fluency



	Low Number of Errars	High Number of Errors
Fast completion time	Indicates that the child has excellent processing speed and accuracy.	Reflective of impulsive behaviors.
Average completion time	Indicates a child with good inhibitory skills.	The child is attempting t balance speed with contrd but lacks the inhibitory skills to keep his or her error rate within normd limits.
Belowaverage completion time	Indicates that the child may have chosen to slow down to increase accuracy or may have slow processing speed.	Indicates that despite the child slowing down accuracy did not improve usually indicative of low ability in the tested area



#### NEPSY-II Case Study

- ・ Jane Doe
- Age 9 years 0 months
- Language Spoken at Home English
- Grade 3
- Educational Placement: Alternative Day Treatment School for SED children.

339

## Reason for Referral Jane was referred for a school

- neuropsychological evaluation o determine if there was a neuropsychological explanation for her severe behavioral problems.
- Jane has been determined to be eligible for special education services under the classifications of emotionally disturbed and specific learning disabled.

340

### Background Information *Family History*

- Jane lives with her natural mother and maternal grandfather.
- Jane's grandfather is retired and stays at home. Jane's mother works a third shift as a factory worker, so she is at home during the day.
- Jane has had no contact with her natural father since 2011. When Jane was 3 years old, the parents separated and a year later divorced. According to Mrs. Doe, Jane's father had a history of drug use/addiction, which was the cause of the eventual separation.

341

#### Background Information Birth & Developmental History

- Jane's mother reported that she received doctor's care during the pregnancy.
- The mother was reported she smoked a pack of cigarettes a day during her pregnancy and she reportedly used crack cocaine and marijuana occasionally during her first trimester.
- Jane was born in a hospital after being labor induced. She weighed 7 pounds 13 ounces and was in good health at delivery.
- Jane's developmental milestones were within normal limits.

#### Background Information *Health History*

- Jane's medical history was reported by the mother to be unremarkable. She has not had any major medical illnesses as a child.
- She has never taken any medications.
- Her vision was last checked in September 2006 and her vision was within normal limits. The school records did indicate that Jane wore glasses earlier for vision correction.
- School screening of her vision and hearing also indicate that they are within normal limits.

#### Background Information *Health History*

- Jane did see a counselor, Mrs. Smith in 2005-06 for treatment of emotional and behavioral problems.
- The mother reported that these problems stemmed from an abusive relationship with a teacher's aide at school.

#### Background Information Health History

- Jane has never been hospitalized for psychiatric or medical reasons.
- The medical disorders in the extended family include: diabetes (mother), cancer (grandfather), stroke (great-grandfather), alcohol/drug abuse (mother), A DHD (uncle), bipolar (mother), and hepatitis C (father).

345

343

#### Background Information School History

- It was reported in the student records that Jane has never been retained or skipped a grade in school.
- Jane has had a history of behavioral problems that started when she came to kindergarten and has continued through her current educational placement.
- Previous educational records indicated that Jane was suspended several times from school for fighting, lying, kicking, stealing, and cursing.

346

344

#### Background Information School History

- Jane has been placed in alternative educational settings and received support services from an in-class consultant.
- In the fall of 2007, Jane was placed in the No Name Elementary School in Somewhere, Texas, which is a Day treatment school for children with severe behavioral disorders.

347

#### Background Information Social History

- Jane has difficulty playing with other children in the school environment but plays with other children with fewer problems outside of school.
- Jane is a leader when she plays with others. Jane likes baseball, basketball, and running track. Her hobbies include drawing, music, and dance.
- She is easily over stimulated in play activities; has a short attention span; lacks self-control; has fears (fear of losing mother and grandfather, afraid of the dark); seems overly energetic in play; seems impulsive; overacts when faced with a problems; gets angry when she does not get her own way; and requires a lot of parental attention.

#### **Background Information** Previous Test Results

- Jane was originally referred for special education services through the School District X Head Start program in August, 2009 when she was 3 years old.
- The initial referral for services was related to speech and language delays that were observed. The initial referral also mentioned that Jane's preschool teacher reported that she hits, is very stubborn, and throws temper tantrums.
- A speech and language evaluation was conducted in February 2013 by the School District X speech and language therapists and Jane was dismissed from speech and language services because she no longer qualified.

#### **Background Information** Previous Test Results

- Jane received a Psychological Evaluation from Dr. Psychologist in December 2013.
- Jane "was referred for a psychological evaluation due to a pattern of inappropriate social behaviors demonstrated in the classroom and other areas of the campus and to assess her current emotional and cognitive status in order to assist in educational planning".
- A brief intelligence test, the Kaufmann Brief Intelligence Test - 2<sup>nd</sup> Edition (KBIT-2) was administered to Jane and she achieved an estimate of cognitive abilities within the average range for her age.

#### **Background Information** Previous Test Results - WIAT-III

Subtest	Standard Score	Percentile
Word Reading	87	19
Reading Comprehension	83	13
Pseudoword Decoding	79	8
Numerical Operations	84	14
Math Reasoning	85	16
Written Expression	112	79
Listening Comprehension	99	47
Oral Expression	108	70
		351

#### **Background Information** Previous Test Results

- In January, 2014, an Admission, Review, and Dismissal (ARD) Committee determined that Jane met eligibility for special education services under the classifications of serious emotional disturbance and specific learning disabled in the areas of reading accuracy, reading comprehension, math calculation, and math reasoning.
- Jane was determined to be eligible for serious emotional disturbance as a result of her: 1) inability to learn which intellectual, sensory, or health factors cannot explain; 2) an inability to build satisfactory interpersonal relationships with peers and teachers; 3) inappropriate types of behaviors or feelings under normal circumstances; and 4) a general pervasive mood of unhappiness.

#### 352

350

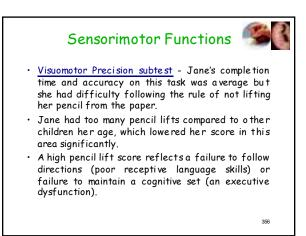
#### Current Assessment Instruments and Procedures

- **Record Review**
- Behavior Assessment System for Children -Second Edition: Developmental History Form
- School Neuropsychological Processing Concerns Checklist
- NEPSY-II A Developmental Neuropsychological Assessment - Second Edition (NEPSY-II)
- Behavior Assessment System for Children -Second Edition: Parent Rating Scale (BASC-2 PRS)
- Behavior Assessment System for Children -Second Edition: Teacher Rating Scale (BASC-2 TRS)
- Behavior Assessment System for Children -Second Edition: Self-Rating Scale (BASC-2 SRS) 353

#### Sensorimotor Functions

Presenting Concerns. The Neuropsychological Processing Concerns Checklist for School-Aged Children & Youth (NPCC) was completed separately by Jane's mother and her current classroom teacher. Jane's teacher, Mrs. Jones did not report any concerns about Jane's sensorimotor functions. Jane's mother only expressed a mild concern about Jane's complaints of visual problems (e.g., cannot see close or far).

Refer to Handout for	fer to Handout for a sample copy of the report tables				
	Scaled	*	2 22/22		
NEPSY-II Subtests • Design Copying General Total	Score	Rank > 75	Classification Above Expected Leve		
<ul> <li>Design Copying Process</li> <li>Motor</li> </ul>	8	25	At Expected Level		
Imitating Hand Positions Total	8	25	At Expected Level		
Dominant Hand	0	26-75	At Expected Level		
<ul> <li>Nondominant Hand</li> </ul>		26-75	At Expected Level		



#### Sensorimotor Functions



357

- · In summary, Jane's sensorimotor functions are within in the normal range for her age and do not appear to be a contributing factor in her current behavioral and emotional difficulties,
- Jane's rule violation behavior on the Visuomotor Precision test is consistent with her current behavioral and emotional difficulties.

Attentional Processes Neuropsychological Processing Concerns Checklist for School-Aged Children & Youth (NPCC) was completed separately by Jane's mother and her current classroom teacher. Jane's mother reported moderate concerns about Jane's attention across all areas. Jane's teacher only expressed mild concerns about Jane's distractibility and appearing to be overwhelmed with difficult tasks. 358

### Attentional Processes

- Auditory Attention -"omission errors" caused her overall score to be low and were caused by her occasional inattention or distractibility during the task.
- <u>Response Set</u> Jane performed better on this portion of the test than the earlier Auditory Attention portion. She liked the increased challenge of the task and focused her attention well. Her overall accuracy for touching the correct colors was good. She made no commission errors (touching the wrong color at the wrong time) or inhibitory errors (not touching the black circle at any time).

359

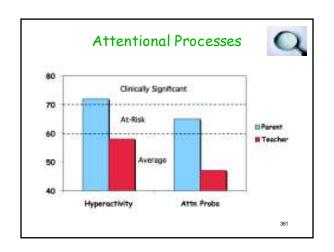


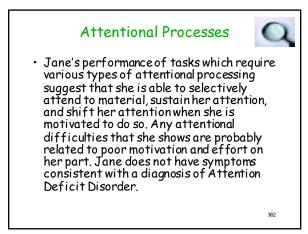


360

Inhibition (Switching) - Jane made multiple errors on the task. High uncorrected errors indicate that the Jane has poor self-monitoringskills. The complexity of the task was too challenging for her and she did not put forth good effort.

Copyright © 2015 Daniel C. Miller, Ph.D.



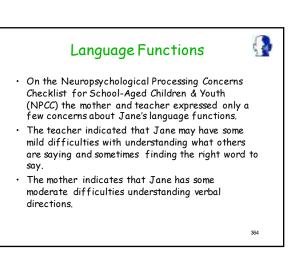


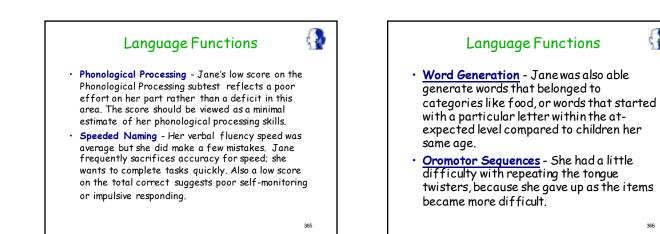
#### Visual-Spatial Processes



- On the Neuropsychological Processing Concerns Checklist for School-Aged Children & Youth (NPCC), neither rater expressed any concerns about Jane's visual-spatial processes.
- Consistent with what is being observed at home and at school, Jane performed all visual-spatial tasks within the average to above average range compared to other children her same age.

363





3

#### Language Functions

13

367

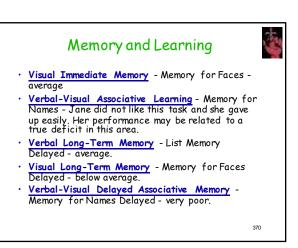
- <u>Comprehension of Instructions</u> Jane achieved a below average or borderline score on this test. Jane may have some mild receptive language weakness but it is hard to separate out the influences of her distractibility and to her behavioral effort on the task.
- Language Processes Summary. Given her history and past reading achievement scores, Jane may have some mild phonological processing difficulties and some mild receptive language deficits. Her oral expressive skills represent a strength for Jane although she does focus on verbal fluency sometimes at the expense of accuracy.

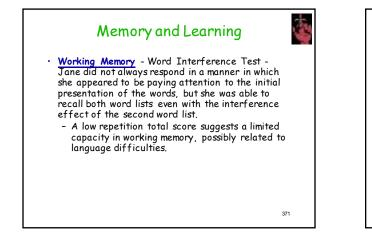
#### Memory and Learning

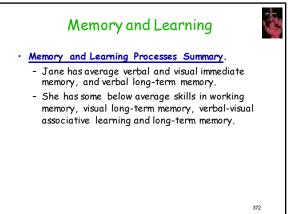
 On the Neuropsychological Processing Concerns Checklist for School-Aged Children & Youth, both Jane's mother and teacher expressed some mild concerns about Jane's memory and learning in the areas of short-term memory, active working memory, and long-term memory.

368

#### Memory and Learning Verbal Immediate Memory - List Memory - Overall Jane has verbal immediate memory skills within the at-expected level compared to other children her same age. She did have a tendency to recall a few words that were not on the list of words to be recalled and she had some difficulty recalling the original list of words when an interference list of words was presented. A high number of non-list novel word errors (a low percentile rank) suggests difficulty monitoring recall for erroneous information not presented to the child during the task.






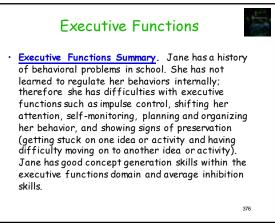


#### **Executive Functions**

- On the Neuropsychological Processing Concerns Checklist for School-Aged Children & Youth, Jane's mother and teacher reported some mild to moderate concerns about Jane's executive functions.
- The concerns expressed by Jane's mother and teacher are consistent with Jane's poor behavioral and emotional control on the classroom.

#### Executive Functions . • Concept Generation (Animal Sorting) The correct number of sorts that she generated was within the above expected level for her age. She did make a few sorting errors and she repeated one incorrect sort twice. A high number of errors suggests poor self-monitoring of responses for redundant behaviors or rule violations.





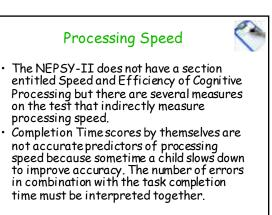
#### Processing Speed



373

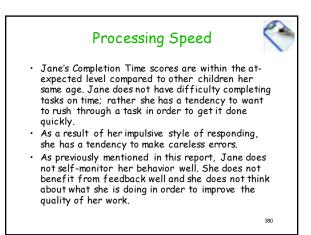
• On the Neuropsychological Processing Concerns Checklist for School-Aged Children & Youth, Jane's mother and teacher expressed some concerns about Jane's speed and efficiency of cognitive processing (how quickly and accurately she can get her work done).

377



378

	rocessing	Speed	
Subtest	Combined Score	Completion Time	Total Errors
Inhibition (Naming)	Above Expected	At Expected	Above Expected
Inhibition (Inhibition)	At Expected	At Expected	At Expected
Inhibition (Switching)	Below Expected	At Expected	Well Below Expected
Speeded Naming	Borderline	At Expected	Borderline*
Visuomotor Precision	At Expected	At Expected	At Expected
-	ł	•	

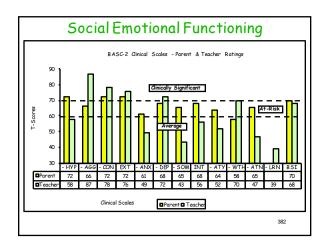


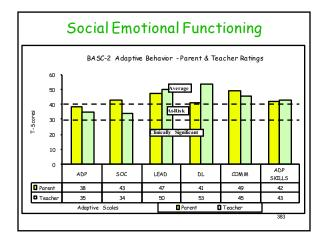
#### Social Emotional Functioning

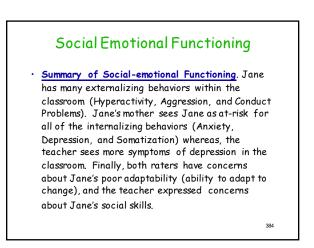
- The Social Perception Domain tests from the NEPSY-II were designed to measure how children process social information about individuals, groups, and social context and the attribution of intention in social interactions.
- Difficulty in social interactions is a major feature of some developmental disorders in children such as autism. Jane performed well on each of these tasks. She is able to take the perspective of other people well.

381

• Jane does not have characteristics of autistic spectrum disorder behaviors.







#### **Diagnostic Impression**

- The purpose of this evaluation was to determine if there are any overt neuropsychological determinants to her current behavioral difficulties.
- Jane's current behavioral difficulties seems to stem from psychological issues rather than neuropsychological issues.

#### Diagnostic Impression Serious emotional disturbance diagnosis as a result of her: 1) inability to learn which intellectual, sensory, or health factors cannot explain; 2) an inability to build satisfactory interpersonal relationships with peers and teachers; 3) inappropriate types of behaviors or feelings under normal circumstances; and 4) a general pervasive mood of unhappiness. Jane does not meet diagnostic criteria for Attention Deficit Hyperactivity Disorder, or for any Autistic Spectrum Disorders. Question the educational diagnosis of specific

386

- Diagnostic Impression
- For the purposes of any outside mental health professionals who may work with Jane, she meets diagnostic criteria for a DSM-IV-TR classification of 313.81 – Oppositional Defiant Disorder.
- Jane's psychological functioning needs to be monitored closely over the next few years through formal and informal evaluations.

387

385

#### Recommendations

- · Continue educational placement.
- · Book recommendations.

learning disability.

- Suggestions to improve working memory and long-term memory.
- Social skills training & counseling.
- Re-evaluate in a couple of years.
- Strong home-school collaboration recommended.


#### **NEPSY-II Summary**

- The selective batteries is a strength but needs to be continually validated by research.
- The test provides a wealth of clinical data which requires advanced training in interpretation.
- The tests are generally easy to administer, some take some time to score.
- Try to interpret the NEPSY-II scores within a school neuropsychological conceptual model.

389

#### References

- Kemp, S. (July, 2007). <u>Introduction to the clinical</u> development and applications of the NEPSY-II. 2<sup>nd</sup> National School Neuropsychology Conference, Grapevine, TX.
- Korkman, M., Kirk, U., & Kemp. S. (2007). NEPSY-II Second Edition: Administration manual. San Antonio, TX: PsychCorp.
- Korkman, M., Kirk, U., & Kemp. S. (2007). <u>NEPSY-II Second Edition: Clinical and interpretation</u> <u>manual</u>. San Antonio, TX: PsychCorp.
- Miller, D. C. (2013). <u>Essentials of school</u> <u>neuropsychological assessment - Second Edition</u>. Hoboken, NJ: Wiley.



Daniel C. Miller, PhD.	Daniel C. Miller, Ph.D.
Professor Emeritus	Program Director
Executive Director	School Neuropsychology Post-
Woodcock Institute for the	Graduate Certification
Advancement of	Program
Neurocognitive Research	KIDS, Inc.
and Applied Practice	130 Cottontail Cove
P.O. Box 425249	Holly Lake Ranch, TX 75765
Denton, Texas 76204	800-594-4649 phone
940-898-2467 (Phone)	855-305-8871 fax
940-898-2464 (Fax)	dcmiller@ Kidsinc.com
dmiller@twoedu wood.cc:Kinstitute@two <u>edu</u> www.twoedu/woodcoolk- <u>institute</u>	www.schoolneuropsych.com